

IOT BASED HYDROPONIC SYSTEM

Dhiraj K. Shelke¹, Pranav N. Gavali², Komal P. Naphade³, Prof. Deepika Falak⁴

^{1, 2, 3} Student, Dept. of Computer Engineering, Sinhgad Academy of Engineering, Pune, Maharashtra, India ⁴ Professor, Dept. of Computer Engineering, Sinhgad Academy of Engineering, Pune, Maharashtra, India ***

Abstract - The impact in human populace has left researchers scrambling for courses of action on the most proficient method to deal with the world. Also, common metropolitan development for example provincial metropolitan migration has according to one viewpoint left the ranches in the natural locales without ranchers and afterward again has left the metropolitan districts overpopulated. Hydroponic is a cultivation where yields are created without soil. This strategy allows the properties to follow the farmers to the metropolitan locale. Additionally, reality that no soil is required, grants Hydroponic structure to be stacked vertical (generally called vertical developing) to save space. The last edges in hydroponics is motorization or mechanization. It will allow one farmer to work more than one work and foster more than one property simultaneously. The venture plans to give an option in contrast to food creation on a modern, as well as, private scale. The undertaking has been planned by thinking about metropolitan regions with marsh and over-populace. When completely practical, the undertaking will require negligible human obstruction during the development interaction with an expansion in food yield contrasted with customary cultivating procedure. The eventual outcome will be natural - liberated from foreign substances like pesticides, insect poisons and less expensive than customarily developed crops (water and soil developed crops). The framework will likewise give client valuable ideas in regards to the development cycle and the attainability of current harvest.

Key Words: Hydroponic, Soil, Water, Study.

1. INTRODUCTION

The soil is a critical piece of agribusiness [12]: it gives support for the plants, it moreover give supplement to the plants and the dirt give a home to a part of the microbial residing being that approaches a valuable association relationship with the plants. Nevertheless, this large number of trimmings can be given hydroponics. Hydroponics is the association of creating plants without soil [13, 12]. Evidence of hydroponics was found in the Egyptian divider painting [14]. There are many benefits to hydroponics [12]: 1) it doesn't require soil, 2) it is faster than customary developing, 3) it requires less space and can be filled in any space, 4) it is unaffected through incidental change, 5) for all intents and purposes no pesticides and herbicides are required 6) Plants get complete reach of enhancements they need at the sum they need it, 7) Plants are gotten against diseases and disturbances, 8) It can be used to separate yields during tests [15,16,17,18]. The term Hydroponics was gotten from the Greek words hydro - and that implies water and ponos which infers work. It is a strategy for creating plants using mineral enhancement courses of action, without soil .Hydroponics is the system of creating plants in soil-less condition with their establishments immersed in supplement game plan. This system helps with facing the challenges of ecological change and in like manner helps in progress structure the leaders for compelling utilization of typical resources and lightening absence of solid food.

First there is a prerequisite for an area or creating district where the system will be presented since hydroponics require simply water any space could be used for it. The vault is a holder that stores the enhancement game plan used by the system. Supplements in a respectable hydroponic system ought to contain the best level of; oxygenation, pungency, pH, and conductivity of supplement arrangement [19]. The hydroponics manures contain six fundamental supplements: N, P, S, K, Ca and Mg, which are taken care of to the plants in type of shared proportion of anions: NO-3 , H2PO-4 and SO2-4 , and the common proportion of cations K+ ,Ca2+ and Mg2+ [20]. Light is imperative for photosynthesis, straight up various wellsprings of light are used to give lighting in absence of the sun. Various factors that may be considered are; encompassing temperature, supplement arrangement temperature, photoperiod, and stickiness of air.

2. DIFFERENT TECHNIQUES FOR

SOIL-LESS CULTURE

Gigantic amounts of hydroponic/soil-less culture techniques are available. Regardless, understanding factors are considered in picking a system:

- 1. Space and other available resources
- 2. Expected value
- 3. Availability of sensible creating medium
- 4. Expected nature of the produce concealing, appearance, liberated from pesticides, etc.

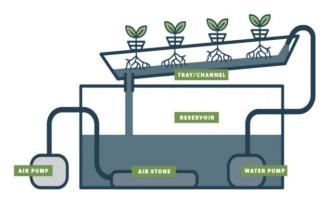
We can represent and classify the techniques as follows:

2.1 Hydroponic System Techniques

It is generally called Liquid Hydroponics strategy. Plants created in course of action culture have their establishments suspended directly in an enhancement plan. It can also be described into



- i) Circulating strategies (shut system)/Continuous stream system
 - a) Nutrient Film Technique (NFT)
 - b) Deep Flow Technique (DFT)



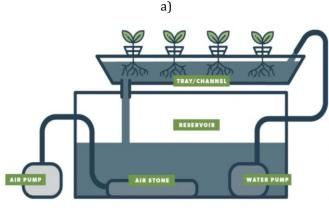
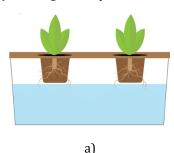




Fig -1: Different flow Strategies (a) Nutrient film technique, (b) Deep flow technique [4]

Streaming plan culture frameworks can give an anticipated enhancement environment for roots. They are particularly pleasing to modified control anyway are reliant upon fast plant drying assuming the movement of course of action stops for any reason. Consequently customary thought is required.

- ii) Non-Circulating Techniques
 - a) Root dipping techniqueb) Floating technique



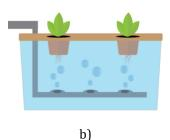


Fig -2: Different Non- circulating techniques (a) Root Dipping, (b) Floating

3. NUTRIENTS SUPPLY TO PLANTS

In hydroponics, by virtue of confined supplement buffering breaking point of the framework and the ability to carry out quick enhancements, wary seeing of the framework in essential [5]. Two pieces of food ought to be thought about: the load of enhancements from the enhancement movement framework and the plant supplement response. For most ordinary yield plants fundamental levels for most enhancements not exactly settled. Wellsprings of supplement parts with their characteristics are given in table 4.

Table 4: Sources of nutrient elements with their characteristics [5]

Source	Element	Characteristic
Potassium nitrate KNO3	N, K	Very dissolvable salt
Potassium phosphate monobasic KH2PO4	Р, К	Phosphorus deficiency corrected
Magnesium sulfate MgSO4	S, Mg	Cheap and Highly soluble, Pure form Salt
Iron chelate	Fe Cit	Great iron source
Boric acid H3BO3	В	Great boron source
Calcium nitrate Ca(NO3)2	N, Ca	Very dissolvable Salt

The repeat and volume of the enhancement plan applied depends upon the kind of substrate used (volume and physical/synthetic credits), the collect (species and period of headway), the size of the compartment, the gather and water framework frameworks used and the prevalent climatic circumstances. Plants should be dealt with day to day [5]. The best an optimal chance to control the enhancement plan is some place in the scope of 6.00 and 8.00 am, but water necessities will vary astonishingly for the span of the day, and over the long run one day to another. The game plan should be applied to the roots, endeavoring to do whatever it takes not to wet the leaves to thwart hurt and the presence of diseases. In no way, shape or form should plants be allowed to encounter the evil impacts of water pressure, as this will impact their last yield [6]. It is generally proposed that you apply simply water to the plants one time each week, to flush away any overflow salts that have remained. Use twofold the proportion of water normally applied, but without adding supplements. Some place in the scope of 20 and a big part of the plan should be drained off to hinder the gathering of toxic particles and a superfluous addition of electrical conductivity in the root region [5]. The overflow supplement course of action that is exhausted away out of holders during consistently watering can be reused in the accompanying watering. At the week's end, this liquid can be discarded.

4. NUTRIENT SOLUTIONS AND DESIRABLE pH RANGE

In hydroponic frameworks, pH is consistently changing as the plant creates. Changes in pH level of under 0.1 unit are not significant or huge [6]. Thusly pH control is a need in hydroponic courses of action. The pH extent of 5.5 to 6.5 is great for the openness of enhancements from most enhancement deals with most species, but species shift out and out and a couple can foster well beyond this reach [6].

5. BENEFITS OF SOIL-LESS CULTURE

There are many advantages of creating plants under soil-less culture over soil-based culture [8]. These nurseries produce the best collects with remarkable returns and are dependably strong; planting is awesome and unimaginably straightforward, requiring almost no work [9]. Here supplements are dealt with clearly to the roots, hence plants become faster with additional unassuming roots, plants may be grown nearer, and only 1/fifth of as a rule space and 1/20th of total water is supposed to foster plants under soilless culture in relationship with soil-based culture[9]. There is no chance of soil-borne unpleasant little creature bug, contamination attack or weed intrusion too. Overall soil-less culture gives capable enhancement rule, higher thickness planting, and inciting extended yield per part of land close by better nature of the produce. It is in like manner effective for the districts of the World having lack of arable or rich land for agribusiness [10].

6. LIMITATION OF SOIL-LESS CULTURE

Despite many advantages, soil-less culture has a couple of limits [10]. Application on business scale requires be that as it may, particular data and high beginning endeavor, returns are high [10]. Considering the massive cost, the soil less culture is confined to high regard crops. Uncommon thought is required with respect to establish prosperity control. Finally energy inputs are critical to run the framework [11].

7. FUTURE SCOPE OF THIS TECHNIQUE

Hydroponics is the fastest creating area of cultivating, and it could overpower food creation in the future [3]. As people increases and arable land rots due to vulnerable land the leaders, people will go to new progressions like hydroponics and aeroponics to make additional channels of yield creation [4]. To get a short glance at the destiny of hydroponics, we need just to take a gander at a part of the early adopters of this science [5]. In Tokyo, land is incredibly critical in view of the flooding people. To deal with the inhabitants while protecting significant body of land, the country has gone to hydroponic rice creation [6]. The rice is procured in underground vaults without the usage of soil. Since the environment is immaculately controlled, four examples of procure can be performed yearly, instead of the standard single reap [12]. Hydroponics similarly has been used successfully in Israel which has a dry and very dry environment [11]. An association called Organitech has been creating yields in 40-foot (12.19-meter) long transportation holders, using hydroponic frameworks. They foster colossal measures of berries, citrus food varieties developed starting from the earliest stage, of which couldn't commonly be filled in Israel's environment [11].

There has at this point been a ton of buzz all through the scholarly neighborhood the likelihood to use hydroponics in immature countries, where water supplies are restricted [3-6]. Anyway the blunt capital costs of setting up hydroponics situation is correct now a block anyway over an extended time, in like manner with all advancement, costs will diminish, settling on this decision fundamentally more feasible[5-7]. Hydroponics can deal with millions in spaces of Africa and Asia, where both water and yields are insufficient.

Hydroponics similarly will be basic to the destiny of the space program [12]. NASA has wide hydroponics research plans set up, which will help momentum space examination, likewise as future, long stretch colonization of Mars or the Moon[11]. As we haven't yet observed soil that can maintain life in space, and the coordination of moving soil through the space transports seems silly, hydroponics could be indispensable to the destiny of room investigation [11]. The upsides of hydroponics in space are twofold: It offers the potential for a greater arrangement of food, and it gives a characteristic point, called a bio-regenerative life emotionally supportive network [12]. This simply suggests that as the plants create, they will acclimatize carbon-dioxide and dead air and give reestablished oxygen through the plant's typical creating process. This is critical for longrange home of both the space stations and different planets [5].

8. PROJECT IMPLEMENTATION

In the figure given below is the flowchart of how the Hydroponic Project works in our implementation.

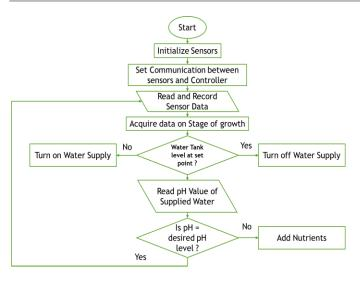


Fig -3: Flowchart of IOT Based Hydroponic System

The equipment and IoT devices and tools we are using for this projects is listed in below table.

Table 5: IOT Devices and other important equipment used	
for project Implementation	

pH Control	To regulate the potential of hydrogen	
NFT Films	To perform hydroponic task	
Coco peat	To plant the germinated seeds	
Horticulture Lighting	To imitate the growing sunlight	
PVC Pipes	To provide water flow and transfer fluids	
Arduino UNO	A microcontroller to control the system	
ESP8266	For Wireless Communication of the sensors	
Power Supply	5V 2A Power Supply	
Temperature Sensor	To notice Temperature changes	
Breadboard and Jumper Cables	For connection purpose	

In the figure given below is the Diagram to show connections between our Microcontrollers i.e. Arduino UNO and our used and implemented set of IOT sensors.

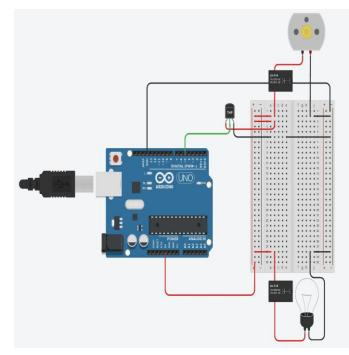


Fig -4: Connection Diagram

In the figure given below is the Diagram to show pin connections between our Microcontrollers i.e. Arduino UNO and our used and implemented set of IOT sensors.

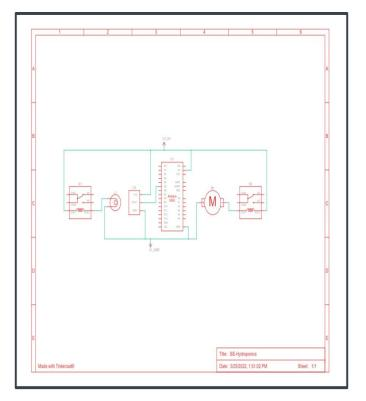


Fig -5: Pin Diagram for the System

In the figure given below is shown the collected hardware by our project team. Microcontrollers i.e. Arduino UNO and our used and implemented set of IOT sensors.



Fig -6: Hardware and Sensors 1



Fig -7: Hardware and Sensors 2




Fig -8: Basic Connections with Breadboard and Jumper Cables



Fig -9: NFT implementation 1

9. RESULT DISCUSSION AND PERFORMANCE ANALYSIS

In the figures given below the germination process of Coriander Plant is shown.



Fig -10: Coriander Germination Day 1



Fig -11: Coriander Germination Day 2



Fig -12: NFT implementation 2

In the figures and charts given below the performance analysis process of Coriander Plant is shown with reference to the data obtained from the readings from the sensors.

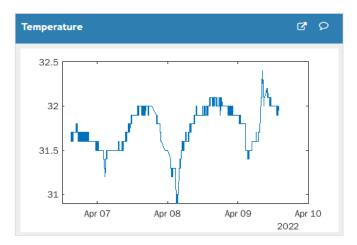
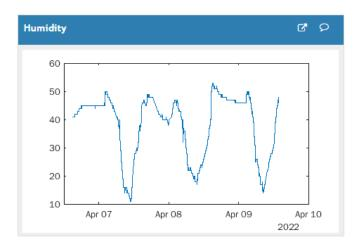
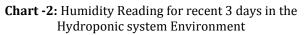


Chart -1: Temperature Reading for recent 3 days in the Hydroponic system Environment







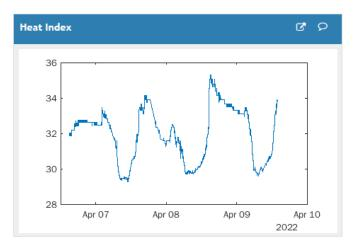
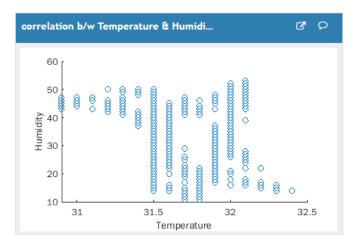
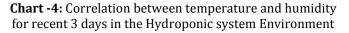


Chart -3: Heat Index Reading for recent 3 days in the Hydroponic system Environment





To obtain this data regularly, we used ThingSpeak IoT to see instant visualizations of data posted by your devices or equipment and get real-time sensor data collection.

10. CONCLUSION

The business is depended upon to fill emphatically furthermore in future, as conditions of soil creating is becoming inconvenient. Phenomenally, in a country like India, where metropolitan significant total is fostering each day, there is no decision aside from taking on soil-less culture to help with chipping away at the yield and nature of the produce so we can ensure food security of our country. In any case, Government mediation and Research Institute interest can drive the usage of this advancement.

ACKNOWLEDGEMENT

At last, we are grateful to our guide, Prof. Deepika Falak, Prof. S. N. Shelke, Head, Department of Computer Engineering, for his advice, creative guidance, valuable suggestions, support and encouragement throughout the project. Our sincere thanks to Dr. K. P. Patil, Principal, Sinhgad Academy of Engineering, Pune, for his encouragement and constant support. We would like to thank our project coordinators Prof. Suvarna Bahir, Department of Computer Engineering for their support and guidance.

REFERENCES

- [1] Ellis, N.K., Jensen, M., Larsen, J. and Oebker, N., -Nutriculture Systems—Growing Plants Without Soil||. Station Bulletin No. 44. Purdue University, Lafayette, Indiana.(1974)
- [2] Beibel, J.P., -Hydroponics -The Science of Growing Crops Without Soil. Florida Department of Agric. Bull. p. 180, (1960.)
- [3] Butler, J.D. and Oebker, N.F., —Hydroponics as a Hobby— Growing Plants without Soil. Circular 844. Information Office, College of Agriculture, University of Illinois, Urbana, IL 61801. (2006.)
- [4] Maharana, L. and Koul, D.N... The emergence of Hydroponics. Yojana (June). 55 : 39-40.(2011)
- [5] Singh, S. and Singh, B. S... Hydroponics A technique for cultivation of vegetables and medicinal plants||. In. Proceedings of 4th Global conference on –Horticulture for Food, Nutrition and Livelih,ood Options|| Bhubaneshwar, Odisha, India. p.220. (2012)
- [6] De Kreij C; Voogt W; Baas R (1999). Nutrient solutions and water quality for soilless cultures. Research Station for Floriculture and Glasshouse Vegetables (PBG), Naaldwijk, The Netherlands, Brochure 196



- [7] Raviv M; Krasnovsky A; Medina S; Reuveni R (1998). Assessment of various control strategies for recirculation of greenhouse effluents under semi-arid conditions. Journal of Horticultural Science and Biotechnology, 73(4), 485–491
- [8] Savvas D (2002). Nutrient solution recycling in hydroponics. In: HydroponicProduction of Vegetables and Ornamentals (Savvas D; Passam H C, eds), pp 299– 343. Embryo Publications, Athens, Greece
- [9] Silberbush M; Ben-Asher J (2001). Simulation study of nutrient uptake by plants from soilless cultures as affected by salinity buildup and transpiration. Plant and Soil, 233, 59–69
- [10] Sonneveld C (2000). Effects of salinity on substrate grown vegetables and ornamentals in greenhouse horticulture. PhDThesis, University of Wageningen, The Netherlands
- [11] Van Os E A; Gieling Th H; Ruijs M N A (2002). Equipment for hydroponicinstallations. In: HydroponicProduction of Vegetables and Ornamentals (Savvas D; Passam H C, eds), pp 103–141. Embryo Publications, Athens, Greece
- [12] T. Baras, DIY Hydroponic Gardens: How to Design and Build an Inexpensive System for Growing Plants in Water. Cool Springs Press, 2018. [Online]. Available: https://books.google.com.sa/books?id=rwlMDwAAQBAJ
- [13] D. Singh, J. Davidson, and M. Books, Introduction to Hydroponics - Growing Your Plants Without Any Soil, ser. Gardening Series. Mendon Cottage Books, 2016.
 [Online]. Available: https://books.google.com.sa/books?id=RAMtDQAAQBAJ
- [14] M. Raviv and J. Lieth, Soilless Culture: Theory and Practice. Elsevier Science, 2007. [Online]. Available: https://books.google.com.sa/books?id=NvDHJxRwsgYC
- [15] W. Ke and Z. Xiong, "Difference of growth, copper accumulation and mineral element uptake in two elsholtzia haichowensis populations under copper and mineral nutrition stress," in 2008 2nd International Conference on Bioinformatics and Biomedical Engineering. IEEE, 2008, pp. 4704–4708.
- [16] H. Wang, Y. Wang, and Y. Yang, "Effects of exogenous phenolic acids on roots of poplar hydroponic cuttings," in 2011 International Conference on Remote Sensing, Environment and Transportation Engineering. IEEE, 2011, pp. 8245–8249.
- [17] N. Suzui, N. Kawachi, M. Yamaguchi, N. S. Ishioka, and S. Fujimaki, "A monitoring system of radioactive tracers in hydroponic solution for research on plant physiology," in 2009 1st International Conference on Advancements

in Nuclear Instrumentation, Measurement Methods and their Applications. IEEE, 2009, pp. 1–3.

- [18] M. Liu, X. Xi, S. Wang, Y. Xu, and W. Song, "Research on differences of component and quantity of organic acids in the root exudates among the three green manures," in World Automation Congress 2012. IEEE, 2012, pp. 1–4.
- [19] G. Gupta, Text Book of Plant Diseases. Discovery Publishing House, 2004. [Online]. Available: https://books.google.com.sa/books?id=OuoicDXQ-xYCT. Kaewwiset and T. Yooyativong, "Estimation of electrical conductivity and ph in hydroponic nutrient mixing system using linear regression algorithm," in 2017 International Conference on Digital Arts, Media and Technology (ICDAMT). IEEE, 2017, pp. 1–5
- [20] T. Kaewwiset and T. Yooyativong, "Estimation of electrical conductivity and ph in hydroponic nutrient mixing system using linear regression algorithm," in 2017 International Conference on Digital Arts, Media and Technology (ICDAMT). IEEE, 2017, pp. 1–5.