

# Preparation and Experimentation of Graphite and Aluminium Nitride Reinforced Metal Matrix Composite

# Nikhil Nanaiah C S<sup>1</sup>, Vinod Kumar M S<sup>1</sup>, Dr. R Suresh<sup>1</sup>

<sup>1</sup>VTU Centre for PG Studies, Sathagally Layout, Mysuru, 570019, India

\*\*\*

**Abstract-** In the current day situation such countless issues emerge in regular materials, so a great deal of exploration are occurring to substitute it with compounds. The materials which are light in weight have improved to give various opportunities to the decrease of weight. Aluminium is the best material to be subbed as it has factors like lesser thickness, expanded solidarity to weight proportion and minimal expense. It is additionally utilized in applications like elite cutting instruments, auto plate brakes, drive shafts, bike outlines, and so forth The task depends on the planning of Aluminium composite by metal mix projecting cycle adding graphite and aluminium nitride to it. I will be changing the graphite weight division (Eg. 3%, 6%, 9%, and so forth) keeping the weight part of aluminium nitride consistent.

**Key Words:** Aluminium, Matrix Metal, Composite, Reinforcement, Weight percentage

## 1. INTRODUCTION

Metal Matrix Composites are comprised of materials in which metallic combination lattice are available. Bristles, Particles, Continuously adjusted strands which goes under ceramic stage is utilized as support ordinarily. They discover their applications by and large in structures, lessening loads, protection from wear warm administration. Aluminium, and Alumina(Al2O3), Graphite and Magnesium are not many of the regularly utilized Metal Matrix Composites up until this point. For the utilization of underlying applications, two kinds of built up Metal Matrix Composites are utilized i.e., Discontinuous and Continuous. On adding the support to the framework material, it brings about an increment in the strength of the composite just as an increment in the solidness is gotten. Factors like flexibility, protection from crack, and so on should be compromised on the off chance that we wish to get improvement in firmness and strength. The blend of an extreme material with a solid material outcomes in the development of a Hybrid covered metallic composite which has high strength just as sturdiness together. To accomplish more prominent hardness, the material should be added to hard clay particles. On adding this, the grid offers a contradicting to the infiltration in the encompassing of the wear distortion.

Fortifications are by and large utilized as a supporting material for network materials. They may by and large be delegated Whiskers, Fibers and Particles. Bristles come in wanted shapes having more limited length and lower breadth where as Fibers come in shapes where one of the pivot of the fiber is long where as the second and third hub are roundabout or near round shape.

# 1.1 Production and Processing of MMCs

Metal cross section composites matters can be made by a wide scope of systems. The choice of legitimate planning cycle endless supply of the scattering of the supported parts.

# 1.2 Powder Metallurgy

Stage 1 - Solidify the powder in suitable degrees. Stage2 - Combine the powder into shape.

**Stage 3** - Heat the solidify in controlled air to bond the material. This method is called sintering.

# **1.3 Melting Process**

Melting metallurgy for the advancement of MMC's is at present of greater particular brand name than powder metallurgy. It is more humble and enjoys benefits of having the choice to use a lot of exhibited trim for the formation of MMC's. • Metal Stir Casting

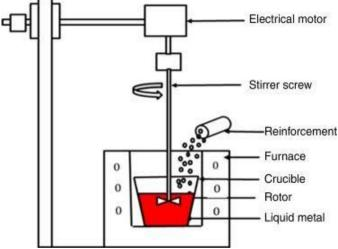


Fig-1: Schematic operational sequence during melt stirring

The substances consistently will overall casing agglomerates, simply genuine mixing can break down this. The gas access into the condense should be completely dismissed, this lead to vexatious porosities. Real blending guarantee astute dissipating of supported material in structure metal and disregard reaction. The reaction with disintegrate may incite end of strengthened fragments, taking into account the lower surface of the breaking point extent of globular particles, reaction is less essential with mixed particles in with the fiber. This ought to be conceivable directly ready with elective like press anticipating.

## 2. OBJECTIVES AND METHODOLOGY

## 2.1 Objectives

- Expanding aluminium compound based fluid vertex metallurgy or projecting material for designing parts.
- Studying the impact of weight level of support like aluminium nitride and graphite on mechanical properties of aluminium combination composites.
- Improve mechanical properties of composites than the base metal alone.

### 2.2 Methodology

- Literature report and determination of network and sustained materials.
- Construction of MMC by mix projecting technique with various fortifications.
- Preparation of testing.
- Directing tests, correlation and end.

## 3. STIR CASTING PROCEDURE

- At 750°C A17075 blend is taken in the billet construction and set in the radiator and is broken down
- The support is assessed and pre warmed to 450°C and stayed aware of at that temperature for around 20 minutes to take out the suddenness content Bit by bit approach followed for blend projecting cycle.
- To avoid oxidation rottenness/coverall powder is added to fluid metal
- The fluid metal is degassed using solid dry hexachord-ethane tablets.
- Then, by then the fluid metal was mixed to make a vortex and pre warmed help are slowly added to the fluid metal stayed aware of at >720°C, with endless mixing at a speed of 350 to 500rpm to a time of 6-8 minutes.
- Prior to blending magnesium about >2% should be added to ensure incredible wet limit.
- Then, by then the condense with the upheld particles are poured in to moulds the pouring temperature should be stayed aware of at 680°C.
- Then, by then it is left for least 2hours to solidify preceding pulling out.

## 4. TESTING DETAILS

#### 4.1 Hardness Test

Hardness is the assurance from plastic disfigurement (for instance a close by gouge or scratch). Thus, it is an extent of plastic contorting. The Hardness of the composites tests were assessed using a Brinnel hardness assessing machine. The model orchestrated by ASTM standard and the segment of the model is 20X30mm. International Research Journal of Engineering and Technology (IRJET)e-ISSN: 2395-0056Volume: 08 Issue: 07 | July 2021www.irjet.netp-ISSN: 2395-0072

#### 4.2 Scanning Electron Microscope(SEM)

The SEM is a sort of electron amplifying instrument that photos the model surface by checking it with a high-energy light outflow electrons in a raster analyse plan. The electrons associate with the particles that make up the model conveying signals that contains information about the tests surface topography, amalgamation and various properties, for instance, electrical conductivity.

#### 4.3 Salt Spray Test

The salt spray test is a standardized and well known utilization test technique, used to check disintegration resistance of materials and surface coatings. Regularly, the materials to be attempted are metallic and completed a surface covering which is proposed to give a degree of disintegration confirmation to the fundamental metal. Salt spray testing is an accelerated utilization test that creates a dangerous attack to covered guides to survey the fittingness of the covering for use as a protection finish. ASTM C&S Modified Salt Spray Test standard. The usage of ASTM B117 to evaluate unadulterated Heels The presence of disintegration things is surveyed after a pre chosen time span. ASTM B117 was the main generally saw salt spray standard, at first conveyed in 1939. The clarification is that the shower test offers different advantages. Conceivably the most entrancing is that the test is multi-material. It gives a controlled utilization and has been used to convey relative utilization resistance information for instances of metals and utilize solidified steel.

#### 5. RESULTS AND DISCUSSION

#### **5.1 Hardness Test Results**

Table-1: Hardness values for different percentages

Sl. No.	Composites	Hardness (BHN) HBW 10/1000
1	Al 7075+3% Graphite+3% Aluminium Nitride	127

2	Al 7075+6% Graphite+3% Aluminium Nitride	133
3	Al 7075+9% Graphite+3% Aluminium Nitride	79

Hardness which is depicted as an extent of a materials insurance from surface space may be thought as a segment of the pressing factor expected to make express kinds of surface miss occurring. It is evident that as the degree of Graphite what's more, aluminium nitride is extended from 0% to 9% by weight, the hardness regard increases with the extension of Graphite and aluminium nitride in A17075. The most outrageous hardness regard is found at 6% Graphite and 3% aluminium nitride The extended hardness is credited to the presence of Graphite and aluminium nitride particles which goes about as blocks to the advancement of withdrawal inside the network.

### 5.2 SEM Images



Fig-2: Al 7075+3% Graphite+3% Aluminium Nitride




Fig-3: Al 7075+6% Graphite+3% Aluminium Nitride




Fig-4: Al 7075+9% Graphite+3% Aluminium Nitride

The SEM is a sort of electron amplifying instrument that photos the model surface by checking it with a high-energy light outflow electrons in a raster check patter. The electrons team up with the particles that make up the model conveying signals that contains information about the examples surface topography, game plan. Models can be found in high vacuum in standard SEM, or in low vacuum or wet condition in factor squeezing variable or regular SEM, and at wide extent of raised temperature with specialization instrument and diverse properties.

#### **5.3 Salt Spray Test Results**

Sl. No.	Composites	Material loss in grams
1	Al 7075+3% Graphite+3% Aluminium Nitride	0.0012
2	Al 7075+6% Graphite+3% Aluminium Nitride	0.0009
3	Al 7075+9% Graphite+3% Aluminium Nitride	0.0015

The salt spray test is a standardized and well known utilization test procedure, used to check disintegration impediment of materials and surface coatings. Regularly, the materials to be attempted are metallic and completed a surface covering, which is required to give a degree of utilization security to the secret metal.

#### 6. CONCLUSIONS

- Aluminium based metal lattice composites have been effectively created by mix projecting procedure with genuinely uniform dispersion of Graphite and aluminium nitride particulates.
- Addition of Graphite and aluminium nitride particles builds the hardness of the grid combination.
- SEM pictures show a decent appropriation of fortifications.
- Salt Spray Test showed erosion of metal from the surface in grams in which reinforcement 6% Graphite and 3% Aluminium Nitride had least loss of weight.

## REFERENCES

[1] Johny James.S et al., (2014) Procedia Engineering 97.

[2] K.A.RameshKumar et al., (2014) Advanced Composites Letters- Vol.23, Iss.3.

[3] KR Padmavathi et al., (2019) International Journal of Engineering & Material Sciences- Vol.26, pp.51-58.

[4] Mahendra Boopathi,M, (2013) American Journal of Applied Sciences, pp.219-229.

[5] Manoj Singla et al., (2009) Journal of Minerals & Material Characterization & Engineering- Vol.8, No.6, pp.455-467.

[6] M.B.Harun et al., (2006) AJSTD- Vol.23, Issues 1&2 pp.113-122.

[7] Rajesh A M and Mohammed Kaleemulla, (2016) Materials Science and Engineering 149.

[8] S Thirumalvalan and N Senthikumar, (2019) Indian Journal of Engineering & Materials Sciences- Vol.26, pp.59-66.

[9] Sumesh Narayan and Ananthnarayan Rajeshkannan, (2017) Journal of Materials Research and Technology, pp.213-219.

[10] T.Sathish et al., (2020) MATERIALS RESEARCH IN INNOVATIONS- Vol.24, No.3, 129-132.

[11] V.Ramakoteswara Rao et al., (2016) International Journal of Advanced Science and Technology- Vol.88, pp.13-26.