

Investigation on Performance of Bacterial Concrete Amended by **Metakaolin as Supplementary Cementitious Material**

Akash Adinath Kadam¹, Manisha Jamgade²

¹Post Graduate Student in Civil Engineering, Pillai HOC College of Engineering and Technology, Rasayani, Dist.Raigad-410207, Maharashtra, India

²Associate Professor in Civil Engineering Department, Pillai HOC College of Engineering and Technology, Rasayani, Dist.Raigad-410207, Maharashtra, India

Abstract - A typical durability related problem in many concrete constructions is crack formation. While larger crack disturbs the structural integrity, smaller micro cracks may result in creating durability problems. Chemicals which are harmful causes premature degradation of matrix along with corrosion of embedded steel. As regular maintenance and repair of concrete structures are costly affairs, introduction of self-healing repair mechanism proves high beneficial as it reduces maintenance cost and increase durability of structures. Concrete shows some self-healing property i.e the ability to heal or seal freshly formed micro cracks. This characteristic is mainly because of presence of non-hydrated excess cement particles in the matrix, which undergo delayed or secondary hydration upon reaction with ingress water. In this experimental investigation a concrete partially replacing cement with Metakaolin and having self-healing property is developed. A concrete having cement partially replaced by 10%, 15%, 20 % of metakaolin with addition of bacterial solution of 5 %, 10 %, 15%, 20% along with all the key ingredient is prepared and tested. This research focuses on producing high strength concrete by investigating on the strength parameters and self-healing property of bio-concrete and the best combination having optimum dosage of bacterial solution and optimum amount of metakaolin for production high strength concrete is suggested.

Key Words: Bacillus Bacteria, Self-Healing Concrete, Metakaolin, Rapid Chloride Penetration test, Ultra Sonic Pulse velocity test.

1. INTRODUCTION

Main ingredients of concrete contain cement, aggregates, water and admixtures (whenever necessary). Production of cement has a very severe impact on environment due to the carbon dioxide (CO_2) emission ^[22]. Along with energy consumption for production and transportations, several other problems like air pollutions, impacts on landscape etc are also matter of concern. A need to increase service life of concrete structure by not only using good material but also by sustainable material is generated. Concrete structures are susceptible to cracking which allows water and damaging chemicals to enter and degrade the concrete, reducing the durability of structure as well as requiring costly maintenance and repairs. Formation of cracks cannot be

*** avoided. Cracks which are bigger in size damages structures integrity and it require repairs actions while smaller size cracks having crack width smaller than 0.2 mm are considered problematic [11-12]. Such micro cracks do not affect the strength properties of structures but on the other hand makes the structure porous and permeable providing path for ingression of environment moisture. Harmful chemicals like chlorides, sulphates and acids results in degradation of concrete matrix along with premature corrosion of steel reinforcement, damaging structures durability thus reducing its life span. To overcome this issue use of suitable bacteria as a healing agent was explored. In this spore of specific alkaline resistant bacteria of genus bacillus were added to the concrete mix as a self-healing agent. These spores after activation produce copious amount of crack filling calcium carbonates-based minerals which heals the cracks ^[8]. In this experimental investigation, the effects of adding bacteria into the concrete mixture with partial replacement of cement with metakaolin is carried out. The results are analyzed and the optimum dosage of bacterial solution and metakaolin is suggested.

2. METHODOLOGY

The main reasons for failure of the structure are cracks. In present experimental research work, an alternative selfrepair method to arrest the cracks by using bacteria is adopted. To achieve the objectives of the research the following tasks are performed:

- 1. The materials are collected from a specific location and properties are studied.
- 2. Prepare the design mix of M60 grade by using bacterial solution (5 %, 10 %, 15 %, 20 %) with partially replacement of cement by (10%, 15%, 20 %) of Metakaolin.
- Cubes are casted and compressive strength test; 3. ultra-sonic pulse velocity test and Rapid chloride penetration test were performed on 7, 28 and 56 days.
- 4. Results were analysis and conclusion are drawn.



2.1 MATERIALS

The materials used for this experimental investigation are:

- 1. Cement (IS: 269:2015)
- 2. Metakaolin (MK) (IS: 16354)
- 3. Fine aggregate (C. Sand) (IS: 383:2016)
- 4. Coarse aggregate (CA I & CA II) (IS: 383:2016)
- 5. Water (IS 456:2000)
- 6. Bacterial solution (BS)

3. RESULTS AND ANALYSIS

3.1 Compressive Strength Test Results

Compressive strength tests were performed on the cube specimens at the ages of 7, 28 and 56 days. The compressive strength results obtained for partial replacement of cement by Metakaolin (10%, 15% and 20%) and bacterial solution (5%, 10%, 15% and 20%) are shown below.

From figure 1. gives the clear image of the variation in the compressive strength test. It indicates that the concrete prepared by 20 % of Bacterial Solution and 10 % of Metakaolin gives the better result as compared to other bacterial solution.

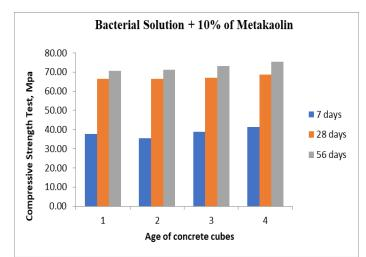


Figure 1: Compressive Strength Test Result

Figure 2. indicates the test results obtained from compressive strength test. The concrete prepared by 20% of Bacterial Solution and 15% of Metakaolin gives the better result as compared to other bacterial solution.

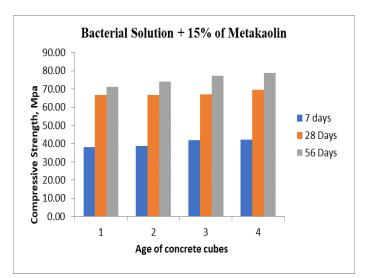


Figure 2: Compressive Strength Test Result

Figure 3. indicates the test results obtained from compressive strength test. The concrete prepared by 20% of Bacterial Solution and 20% of Metakaolin gives the better result as compared to other bacterial solution

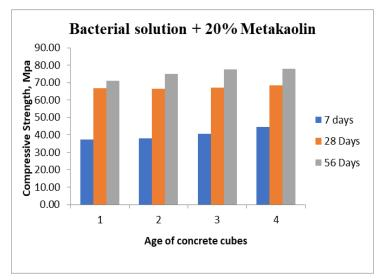


Figure 3: Compressive Strength Test Result

Variation in compressive strength shows the rise in compression strength, all the three proportions are giving encouraging results when tested for compressive strength.

3.2 Ultrasonic Pulse Velocity Results

For each concrete mix, UPV test was conducted on cubes specimens for 28, and 56 days.. The results obtained from the tests on the binary mixes made from blending cement concrete with different MK and BS proportions are evaluated and discussed below.

Figure 4. indicates the test results obtained from UPV test. The concrete prepared by 20% of Bacterial Solution and 10

% of Metakaolin gives the better result as compared to other bacterial solution.

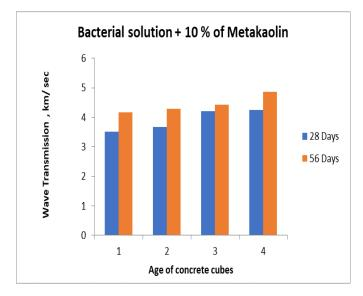


Figure 4: UPV Test Results

Figure 5 indicates the test results obtained from UPV test. The concrete prepared by 20 % of Bacterial Solution and 15 % of Metakaolin gives the better result as compared to other bacterial solution.

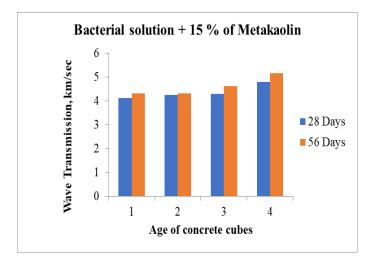


Figure 5: UPV Test Results

From figure 6 shows the test results obtained from UPV test. The concrete prepared by 20 % of Bacterial Solution and 20% of Metakaolin gives the better result as compared to other bacterial solution.

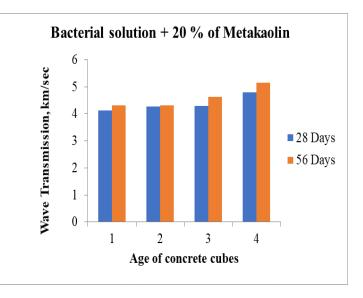


Figure 6: UPV Test Results

After analyzing the results, it can be concluded that the concrete mix prepared by partially replacing cement by 15% and having bacterial solution 20% gives best result as compared to other proportions.

3.3 Rapid Chloride Penetration Test Result

The results of the rapid chloride permeability test are given below:

Figure 7 shows the test results obtained from RCP test. The concrete prepared by 20 % of Bacterial Solution and 10 % of Metakaolin gives the better result as compared to other bacterial solution.

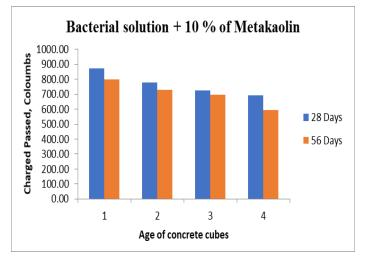


Figure 7: RCP Test Results

Figure 8 shows the test results obtained from RCP test. The concrete prepared by 20 % of Bacterial Solution and 15 % of Metakaolin gives the better result as compared to other bacterial solution.

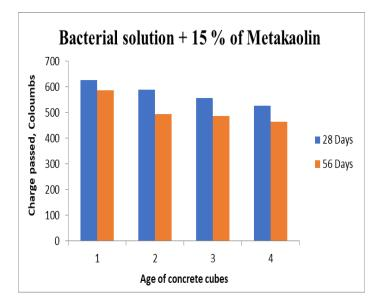


Figure 8: RCP Test Results

Figure 9 shows the test results obtained from RCP test. The concrete prepared by 20% of Bacterial Solution and 20% of Metakaolin gives the better result as compared to other bacterial solution.

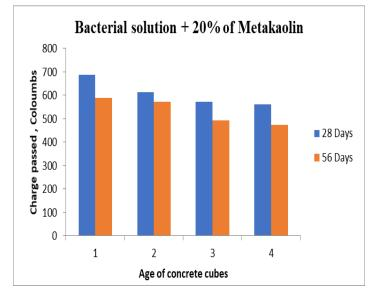


Figure 9: RCP Test Results

The concrete with 15% MK and 20% BS replacement showed the best performance when compared to the other proportions.

4. SUMMARY

- 1. The use of bacterial solution and metakaolin are giving encouraging results.
- 2. From compressive strength test it can be concluded that 20 % bacterial solution proves to be optimal dosage. From all the proportions 20 % of bacterial

solution with all the percentage of metakaolin gives the desired results.

3. UPV values for mixes containing 15 % Metakaolin and 20 % of bacterial solution gives best results as compared to the other proportions. After analysing, it can be concluded that the density of concrete is increased, as the wavelength are travelling at 4.79 km/sec & 5.16 km/sec at 28 days and 56 days respectively.

As per the UPV test chart the concrete prepared by15 % Metakaolin and 20 % of bacterial solution proportions gives concrete of excellent density.

4. Rapid Chloride Penetration test results indicates that the concrete mix prepared by partial replacement of cement by 15 % of metakaolin and 20% of bacterial solution gives the best results as compared to other proportions. The charged passed for this mix at 28 days and 56 days is 527.7 C and 465.7 C respectively, indicates the best resistance to chloride penetration as compared to the other proportions.

5. CONCLUSION

After experimental investigation of trials, and comparing all the parameters and analysing the test results it is concluded that mix prepared by partial replacement of cement by 15% of Metakaolin with 20% of bacterial solution proves to be the optimum proportion when compared with other proportions.

REFERENCES

- 1. Adam Souid a, Mohamed Esaker, "Experimental data of bio self-healing concrete"
- 2. Alexis Korenoski at al (2019), "The Applications Of Bacterial Self-Healing Concrete as a Water Impermeable Building Material", University of Pittsburgh, Swanson School of Engineering 1 First-Year Conference Paper 29.03.2019
- B.R.Gautam et al (2018), "Bacteria Based Self-Healing Concrete – A Bacterial Approach", The International Journal of Engineering and Science (IJES) ISSN (e): 2319 – 1813 ISSN (p): 23-19 – 1805.
- 4. Basha, Sreenivasulu, Lakshman Kumar Lingamgunta, Jayakumar Kannali, Swarna Kumari Gajula, Ramesh Bandikari, Sreenivasulu Dasari, Veena Dalavai et al. "Subsurface endospore-forming bacteria possess bio-sealant properties." Scientific reports 8, no. 1 (2018): 1-13.
- El'zbieta Stanaszek-Tomal, "Bacterial Concrete as a Sustainable Building Material", incubated in saturated natural soil", https://doi.org/10.1016/j.dib.2019.1043942352-3409/© 2019 The Authors. Published by Elsevier Inc. This is an open-access article under the CC BY license (http:// creativecommons.org/licenses/by/4.0/).

© 2021, IRJET | Impact Factor value: 7.529 | ISO 9001:2008 Certified Journal | Page 2899



- Jianyun Wang & amp; Yusuf Cagatay Ersan, "Application of microorganisms in concrete: a promising sustainable strategy to improve concrete durability", Appl Microbiol Biotechnol DOI 10.1007/s00253-016-7370-6
- Joshi, Sumit, Shweta Goyal, Abhijit Mukherjee, and M. Sudhakara Reddy. "Microbial healing of cracks in concrete: a review." Journal of industrial microbiology & biotechnology 44, no. 11 (2017): 1511-1525.
- 8. Kalhori, Hamid, and Raheb Bagherpour. "Application of carbonate precipitating bacteria for improving properties and repairing cracks of shotcrete." Construction and Building Materials 148 (2017): 249-260.
- Munyao, Onesmus Mulwa, Joseph Karanja Thiong'o, Jackson Muthengia Wachira, Daniel Karanja Mutitu, Mwirichia Romano, and Genson Murithi. "Use of Bacillus Species bacteria in protecting the concrete structures from sulphate attack-a review." Journal of Chemical Reviews 1, no. 4, pp. 252-299 (2019): 287-299.
- Nain, Nidhi, R. Surabhi, N. V. Yathish, V. Krishnamurthy, T. Deepa, and Seema Tharannum. "Enhancement in strength parameters of concrete by application of Bacillus bacteria." Construction and Building Materials 202 (2019): 904-908.
- Putri, Prima Yane, Isao Ujike, and Keiyu Kawaai. "Application of bio-based material for concrete repair: case study leakage on parallel concrete slab." In MATEC Web of Conferences, vol. 258, p. 01013. EDP Sciences, 2019.
- 12. Richardson, Alan, Kathryn Coventry, and Jack Pasley. "Bacterial crack sealing and surface finish application to concrete." (2016): 1716-1724.
- Saradha, P., K. Vidhya, and S. Visali. "Experimental Investigation on Bacterial Concrete Using Bacillus Subtitles." International Research Journal of Multidisciplinary Technovation 1, no. 6 (2019): 207-219.
- 14. Seifan, Mostafa, Alireza Ebrahiminezhad, Younes Ghasemi, Ali Khajeh Samani, and Aydin Berenjian. "Amine-modified magnetic iron oxide nanoparticle as a promising carrier for application in bio selfhealing concrete." Applied microbiology and biotechnology 102, no. 1 (2018): 175-184.
- 15. Sharma, T. K., Mohamed Alazhari, Andrew Heath, Kevin Paine, and R. M. Cooper. "Alkaliphilic Bacillus species show potential application in concrete crack repair by virtue of rapid spore production and germination then extracellular calcite formation." Journal of applied microbiology 122, no. 5 (2017): 1233-1244.
- 16. Shubham Ajay Puranik, Siddharth Jain, G. Sritam, Sayali Sandbhor, 2019"Bacterial Concrete- A Sustainable Solution for Concrete Maintenance", International Journal of Innovative Technology and

Exploring Engineering (IJITEE) ISSN: 2278-3075, Volume-8, Issue-11S, September 2019

Sudha, N., T. Gowsalaya, A. Hemavarshini, and S. Gokula Lakshmi. "Experimental Investigations on Strength Properties of Self-healing Bacterial Concrete Using M-Sand." International Journal 6, no. 4 (2019): 1-4. Sustainability 2020, 12, 696; doi:10.3390/su12020696

<u>www.mdpi.com/journal/sustainability</u>

- 18. Tziviloglou, Eirini, Kim Van Tittelboom, Damian Palin, Jianyun Wang, M. Guadalupe Sierra-Beltrán, Yusuf Çagatay Erşan, Renée Mors et al. "Bio-based self-healing concrete: from research to field application." In Self-healing Materials, pp. 345-385. Springer, Cham, 2016.
- Vijaya Sundravel, K., S. Ramesh, and D. Jegatheeswaran. "Strengthening of RC Short Column with Partial Replacement of Bacillus Bacteria in Cement." International Research Journal of Multidisciplinary Technovation 1, no. 6 (2019): 362-372.
- 20. Xu, Jing, Xianzhi Wang, and Binbin Wang. "Biochemical process of ureolysis-based microbial CaCO3 precipitation and its application in selfhealing concrete." Applied microbiology and biotechnology 102, no. 7 (2018): 3121-3132.
- 21. Zamani, Narges, Mohsen Ghezelsofla, Ali Mohammad Ahadi, and Marziye Zamani. "Application of Microbial Biotechnology in Conservation and Restoration of Stone Monument." Journal of Applied Biotechnology Reports 4, no. 2 (2017): 587-592.
- 22. Zhang, Jiaguang, Yuanzhen Liu, Tao Feng, Mengjun Zhou, Lin Zhao, Aijuan Zhou, and Zhu Li. "Immobilizing bacteria in expanded perlite for the crack self-healing in concrete." Construction and Building Materials 148 (2017): 610-617.

BIOGRAPHIES



L

Mr. AKASH ADINATH KADAM

Bachelor of Engineering degree in civil engineering from Sardar Patel College of Engineering in 2015. Master's degree in Construction Engineering and Management from Pillai HOC College of Engineering and Technology, Rasayani.





Ms. MANISHA JAMGADE

Ph.D (pursing) PHCET, Rasayani, Mumbai University. Research area: Soil Stabilization, Optimal design of water distribution network and waste water collection system