# **Design and Fabrication of Multipurpose Agricultural Machine**

Mr. Muruganantham S.<sup>1</sup>, Sivanantham P.<sup>2</sup>, Sudharsan P.<sup>3</sup>, Jothi Ragavan E.<sup>4</sup>, Ramji N.<sup>5</sup>

<sup>1</sup>Assistant Professor, Department of Mechanical Engineering, Nandha Engineering College, Erode-52, India <sup>2,3,4,5</sup>UG Student, Department of Mechanical Engineering, Nandha Engineering College, Erode-52, India \*\*\*

Abstract—Agriculture is the backbone of India. The Multipurpose Agricultural Machine is used to ploughing the agricultural field and sow the seeds into the land for making lots of plant production in field. The model is proposed with the objective of establishing a ploughing, seeding and spraying processing. It is a mechanical device, in which the spraying machine is used to spray the water and chemicals to protect the plant. We can plough and plant different varieties using this machine. It also increases planting Efficiency and accuracy made from raw materials so it is much cheaper and more suitable for small-scale farmers. The advantage of this method, it reduces seeding and spraying time in land and reduces human effort. The cost of this machine is very low and easy to operate simple construction.

### I. INTRODUCTION

Indian economy is based on agriculture. Farmers nowadays pay plenty of cash on machines that facilitate them decrease labor work and increase vield of crops. The machines offered for ploughing. seed sowing, spraying pesticides etc., but these machines to be operated by hand to perform the specified operations and furthermore separate machines used for each functions. In this project we are fabricating ploughing, seed sowing, spraying and harvesting machines functions are combined together into single machine. The ploughing machine is used plough the agricultural field with various to ploughing machine, the seed spraying machine is used to feed the seeds into land for making lots of plant production in agricultural field, the sprayer is used to spray the chemicals to protect the plant. The machine consumes electrical power as an input. The electrical power is with help of solar energy using solar panel. So this is very much useful in agricultural field and develops the ploughing, seed feeder and sprayer process in less cost and easier method.

## **II. LITERATURE SURVEY**

**[1]Veeresha.Get.al** In this journal paper Conventional method of planting and cultivating the crops is a laborious process and hence for that reason

there is a scarcity of labors, this result in delayed agriculture to overcome these difficulties.[2]Dhatchanamoorthy.Net.al In this journal paper The design for automatic seed sowing equipment is made. The plough is designed and modified the currently available plough tool in such a that it with stand the wav load.[3]BhushanDeshmukhet.alIn this journal paper the farming process, often used conventional seeding operation takes more time and more labor. The seed feed rate is more but the time required for the total operation is more and the total cost is increased due to labor, hiring of equipment. The conventional seed sowing machine is less efficient, time consuming. Today's era is marching towards the rapid growth of all sectors including the agricultural sector. The seed feed rate is more but the time required for the total operation is also more and the total cost is increased due to labor, hiring of equipment. This machine reduces the efforts and total cost of sowing the seeds and fertilizer placement. [4]Andure.M.Wet.alThe basic objective of sowing operation is to put the seed and fertilizer in rows at desired depth and seed to seed spacing, cover the seeds with soil and provide proper compaction over the seed. [5]KumawatMukesh.Met.al In this journal paper Sprayers are mechanical devices that are specifically designed to spray liquids quickly and easily. They come in a number of different varieties. In this project we'll take a look at solar operated mechanical sprayers. [6] Javabalakrishnan.Det.al The overall goal of this project was to develop and evaluate the performance of a battery and pump mechanism indented for power-operated electrical spraying in sugarcane crop production. The specific objective of this project is to remove the pest by using power-operated pesticide spayed rather than manually operated sprayers to reduce lime find increase work effort of labor.[7]Naveen.Get.al In this Multi-purpose agricultural vehicle which can dig the soil, sow the seeds, leveler to close the soil and pump to spray water. The whole systems of the vehicle work with the battery and solar power and the vehicle is controlled by toggle switch and advantages of these vehicles are hands-free and fast input operations. [8]Dr.Balaji.Ket.alA plough is a tool

INTERNATIONAL RESEARCH JOURNAL OF ENGINEERING AND TECHNOLOGY (IRJET)

VOLUME: 08 ISSUE: 03 | MAR 2021 IRIET

WWW.IRJET.NET

implement used for initial cultivation to loosen or turn the soil in preparation for sowing seed or planting. Ploughs were traditionally drawn by working animals such as oxen and horses, but in modern farms are drawn by tractors. A plough may be made of wood, iron, or steel frame with an attached blade or stick used to cut and loosen the soil. The ploughing machine is operated by battery power. [9]Ujbaile.V.Net.al The ploughing machine is planned with semi automate it using engine, motors and power transmission equipment. The bike engine's power is used to help in cultivation of soil for farming Process. This can done through using power of engine to provide force to the tools so they can dig enough inside the soil so soil should be properly ready for cultivation. AsitDhawaleet.al In this sector, there is a lot of fieldwork, such as weeding, reaping, sowing etc. these operations previously were done by traditional equipment's. Also traditional ways are time consuming. To overcome this there is lot of machine work. Though they are costly for farmers. The project is to reduce the cost of machine and make simple to use and handle it.

#### **III. PROBLEM IDENTIFICATION**

Agriculture is a most important Sector in India economy. In India most of families depends on agriculture. As the knowledge about advanced farming is less for laborIn agriculture field we Separate machine for ploughing, seeding, harvesting, spraying pesticide. The agriculturemachine are larger in size and cost of the machine very high. Now-a-days there is Scarcity of labors and increasing labor cost.

#### **IV. DESIGN AND CALCULATION**

#### Solar panel:

3 watts solar panel

Solar panel output power = watts\*solar panel 1hr of

sunshine\*0.85

= 3\*1\*0.85

output power in one hour = 2.4 WH

#### **Battery**:

12 volt, 7 amps battery watts = volt\*amps

= 12\*7 = 84 watts Motor: Speed = 30 RPM Voltage = 12 Volt Power = 18 Watt Torque of the Motor: Torque = (P X 60) / (2 X 3.14 X N)Torque = (18X 60) / (2 X 3.14 X 30) Torque = 5.72 N-m Torque =  $5.72 \times 10^{3} \text{ N-mm}$ Water pump:

12 volt, 70 psi, 4 liter per minute

#### Spurgear:

#### Diameter of the Shaft from Motor to Gear

Given data: Power = 18 W Speed = 30 rpmTorque = (P X 60) / (2 X 3.14 X N) Torque = (18X 60) / (2 X 3.14 X 30)Torque = 5.72 Nm Torque =  $5.72 \times 10^3$  Nmm

The shaft is made of MS and its allowable shear stress = 42 MPa

Torque =  $3.14 \text{ x fs x d}^3 / 16$  $5.72 \times 10^3 = 3.14 \times 42 \times d^3 / 16$ D = 8.85 mmThe nearest standard size is d = 9 mm.

#### **Dimension of pinion:**

 $Dp = m Tp = 2 \times 24 = 48 mm$ Dp = 48 mm $Dg = m Tg = 2 \times 96 = 192 mm$ Tangential load on the tooth (Ft): Ft = 477.45/ m

INTERNATIONAL RESEARCH JOURNAL OF ENGINEERING AND TECHNOLOGY (IRJET)

WWW.IRJET.NET

IRIET VOLUME: 08 ISSUE: 03 | MAR 2021

E-ISSN: 2395-0056 P-ISSN: 2395-0072

Ft = 1592.35 / 2

Ft = 239 N

## Calculation:

No of teeth on pinion = 24 No of teeth on gear = 96

## Solutions:

Pitch line velocity = v = (3.14 x Dp x Np ) / (60 x 1000) Pitch line velocity = v = (3.14 x m x Tp x Np ) / (60 x 1000) Pitch line velocity = v = (3.14 x m x 24x 30) / (60 x 1000) v = 0.0377 m m/s

Assuming steady state load conditions and 8-10 hour of service per day then the service factor Cs = 1 (from data book)

Then the tangential tooth load:

Ft = (P x Cs) / V Ft = (18x 1) / 0.0377 m Ft = 477.45 / m N

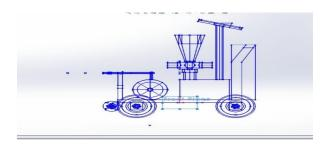
Also the tangential load using Lewis equation  $Ft = f0 \times Cv \times b \times 3.14 \times m \times y$ Where Velocity factor = Cv = 4.5 / (4.5 + V)Velocity factor = Cv = 4.5 / (4.5 + 0.0377m)


Tooth form factor yp = 0.154 - (0.912/Tp)Tooth form factor yp = 0.154 - (0.912/24)yp = 0.116

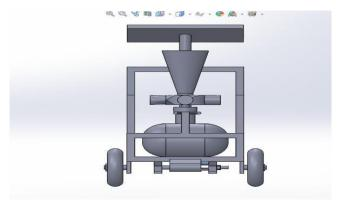
similarly Tooth form factor yg = 0.154 - (0.912/Tg)Tooth form factor yg = 0.154 - (0.912/96)yg = 0.1445

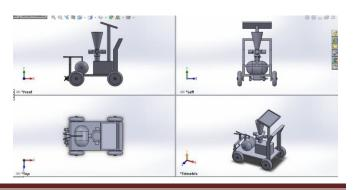
fop x yp =  $42 \times 0.116 = 4.872$ fog x yg =  $42 \times 0.1445 = 6.069$ From the above value the pinion is weaker. Tangential tooth load = f0 x Cv x b x 3.14 x m x y  $477.45/m = 42 \times (4.5 \times 10 \text{ m x } 3.14 \times \text{m x } 0.116)$ 2148.525 + 17.99 m = 688.76 m<sup>3</sup> Solving the equation m = 1.467 mm m = -0.733 mm (negelecting) Take m = 2 mm Face width b = 10 m = 10 x 2= 20 mm

## **DESIGN:**









INTERNATIONAL RESEARCH JOURNAL OF ENGINEERING AND TECHNOLOGY (IRJET)

IRIET VOLUME: 08 ISSUE: 03 | MAR 2021

WWW.IRJET.NET

## V. CONCLUTION

Thus Innovative agriculture multipurpose machine has markable achievement in agriculture field. Using this inspireidea project of machine, They can use less time in seed sowing, water spraying and multi plough attachment process reduces lot of laborer cost. Agriculture three in one machine is fabricated which can be used to sow seeds into the land after weed cutting and water spraying operation. The project is fully a design by running solar power. The cost of this machine is very low and easy to operate anyone in the field.

## REFERENCES

- VeereshaG, Abdul Raheem, Abdul Kadeer Ansari, DineshYadav, M.Mainudin Ansari,. "Design And Fabrication Of Multipurpose Agricultural Equipment". International Research Journal of Engineering and Technology (IRJET)e-ISSN: 2395-0056 Volume: 05 Issue: 07 | July 2018.
- 2. Dhatchanamoorthy.N, Arunkumar.J, DineshKumar.P, Jagadeesh.K, Madhavan.P., "Design and Fabrication of Multipurpose Agriculture Vehicle". International Journal of Engineering Science and Computing, May 2018, Volume 8 Issue No.5.
- Bhushan, Deshmukh, DurgeshVerma., "Fabrication And Implementation Of Automatic Seed Sowing Machine". International Journal of Engineering Sciences & Research Technology Volume 3 January 2018.
- Andure.M.W, RajivIndani, NikeshJadhav, VaibhavKawde, Rahul Khamankar., "Design and Fabrication of Manual Seed Sowing Machine with Fertilizer". International Journal Research in Applied Science and Engineering Technology, Volume 6, Feburary 2018.
- KumawatMukesh.M, DipakWadavane, NaikAnkit, VidhateDipak, GhugeChandrakant., "Solar Operated Pesticide Sprayer For Agriculture Purpose". International Research Journal of Engineering and Technology, Volume 5 May 2018.
- 6. Jayabalakrishnan.D, D.B.NagaMuruga, M.Balasubramanian., "Design and Fabrication of Multi Nozzle Battery Spray Pump".

International Journal of Advanced Science and Technology Vol. 29, No. 3, (2020), pp. 724 – 738.

- Naveen.G, Kaannan Suresh, AjeeshPrasad.S, AkhilRaj, G Gokul, "Fabrication of Multi Purpose Agricultural Vehicle". International Journal of Scientific Research and Review ISSN No.: 2279-543X Volume 07, Issue 05, May 2019 UGC Journal No.: 64650.
- Dr.Balaji.K, J.Vijayaraju, V.SanthoshKumar, A.M.R.Trimurthulu, D.Chakravarthi, K. Naveen Kumar,."Design And Fabrication Of Ploughing Machine". The International journal of analytical and experimental modal analysis Volume XII, Issue VI, June/2020 ISSN NO:0886-9367.
- Ujbaile.VN,P.R.Kaware, A.G. Umare, S.S.Taksande, S.S.Malot, M.N.Lanjewar., "Design And Fabrication Of Ploughing Machine". International Journal For Research & Development In Technology, May 2017.
- 10. AsitDhawale, AkashJadhao, SanketHendve, KirtiFadnvis, SumitHande, AshutoshGadling,."Review of Multipurpose Agriculture Machine". International Journal of Research in Engineering, Science and Management Volume-2, Issue-2, February-2019 | ISSN (Online): 2581-5792.