Volume: 07 Issue: 09 | Sep 2020

www.irjet.net

e-ISSN: 2395-0056 p-ISSN: 2395-0072

# GENDER AND AGE DETECTION USING DEEP LEARNING TECHNIQUES

Prof. Supriya Mandar Khatavkar<sup>[1]</sup>, Abhinav Banerjee<sup>[2]</sup>, Hemanka Sarma<sup>[3]</sup>, Anurag Sharma<sup>[4]</sup>

<sup>1</sup>Prof. Supriya Mandar Khatavkar (Asst. Professor, Dept. of Electronics Engineering, Bharati Vidyapeeth Deemed to be University College of Engineering, Pune, Maharashtra, India)

<sup>2</sup>Abhinav Banerjee(Student, Bharati Vidyapeeth Deemed to be University College of Engineering, Pune, Maharashtra, India)

<sup>3</sup>Hemanka Sarma (Student, Bharati Vidyapeeth Deemed to be University College of Engineering, Pune, Maharashtra, India)

<sup>4</sup>Anurag Sharma (Student, Bharati Vidyapeeth Deemed to be University College of Engineering, Pune, Maharashtra, India)

**Abstract**. Face discovery, acknowledgment and sex assessment are one of the most huge exploration territories in PC vision, not just in view of the testing nature of appearances as an item yet additionally due to the innumerable applications that require the utilization of face recognition, following and acknowledgment. Albeit numerous critical kinds of examination on face recognition, acknowledgment and sex assessment issues have done over the most recent couple of years independently, there is no specific exploration on face discovery, acknowledgment and sex assessment together from a continuous video for individual recognizable proof. In this way, we feel that these sorts of huge examination are as yet expected to work. The fundamental commitments of our paper are isolated into three sections, specifically face location, acknowledgment and sexual orientation assessment for individual recognizable proof. In our research work, we utilize Local Binary example Histogram (LBPH) strategy and Convolution Neural Network (CNN) to extricate the facial highlights of face pictures whose computational unpredictability is low. By ascertaining the Local Double Patterns Histogram (LBPH) neighborhood pixels and Convolution levels, we extricate powerful facial component to acknowledge face acknowledgment and sex assessment. We show the exploratory outcomes utilizing these techniques to perceive face and sexual orientation for individual ID. CNN speed up of testing constant video and furthermore improve the acknowledgment rate. By utilizing LPBH, we get 63% exactness on normal where CNN gives 99.88% preparing exactness for face acknowledgment 1 and 96.88% precise for sex assessment 1 furthermore, 100% preparing precision for face acknowledgment 2 and 93.38% preparing exactness for sex assessment Notwithstanding, Convolution Neural Networks

(CNN) catches on quickly and foresee effectively.

**Key Words:** Face Detection, Face Recognition, Local Binary Pattern Histogram (LBPH), Convolution Neural Network (CNN), Gender Estimation

#### 1. INTRODUCTION

Profound Learning is a subfield of **AI** worried about calculations roused by the structure and capacity of the cerebrum called fake neural organizations.

Profound learning structures, for example, profound neural organizations, profound conviction organizations, intermittent neural organizations and convolutional neural organizations have been applied to fields including PC vision, discourse acknowledgment, common language preparing, sound acknowledgment, informal community sifting, machine interpretation, bioinformatics, drug plan, clinical picture examination, material review and tabletop game projects, where they have created results tantamount to and sometimes better than human specialists.

**OpenCV** (Open source PC vision) is a library of programming capacities primarily focused on ongoing PC vision.[1] Originally created by Intel, it was later upheld by Willow Garage then Itseez (which was later obtained by Intel[2]). The library is cross-stage and free for use under the open-source BSD permit.

OpenCV underpins the profound learning structures **TensorFlow, Torch/PyTorch** and **Caffe.**[3]

In this instructional exercise, we will talk about a fascinating use of **Deep Learning** applied to faces. We will gauge the age and make sense of the sexual orientation of the individual from a solitary picture.

We will do some face acknowledgment, face identification stuff and besides, we will utilize CNN (Convolutional Neural Networks) for age and sex forecasts from a youtube video.

Face location, acknowledgment and sexual orientation assessment have critical qualities in different areas, all things considered application and study too. In actuality, Face location, acknowledgment and sex assessment are utilized in various parts like security, meeting, for reconnaissance, to distinguish a specific human, to perceive the people face

## **International Research Journal of Engineering and Technology (IRJET)**

and so on. However, they have incredible contrasts between the picture also, video. Contrasted and the picture, they have wide application in the video. In light of the ongoing video, in the use of programmed individual IDs, face identification, acknowledgment and sex assessment have a complex issue on the grounds that a picture of an individual's face can contain commotion, light issues, the point of the face, wrinkles, low goal and the people face subtleties can be huge. Despite the fact that the state of a picture can influence the outcomes. For face discovery, acknowledgment and sexual orientation assessment, the entire framework should be improved in numerous areas to give a superior outcome. The framework must separate the highlights of the picture precisely will help the application to improve the pace of the exactness of location, following and acknowledgment to distinguish an individual.

## 2. SYSTEM OVERVIEW

## Face detection with Haar cascades:

This is a section the majority of us in any event have known about. OpenCV/JavaCV give direct strategies to import Haar-falls and use them to recognize faces

## Gender Recognition with CNN:

Sex acknowledgment utilizing OpenCV's fisherfaces usage is very famous and some of you may have attempted or found out about it moreover. Yet, in this model, we will utilize an alternate way to deal with perceive sex. This strategy was presented by two Israel scientists, Gil Levi and Tal Hassner in 2015. I have utilized the CNN models prepared by them in this model. We are going to utilize the OpenCV's dnn bundle which means "Profound Neural Networks". In the dnn bundle, OpenCV has given a class called Net which can be utilized to populate a neural organization. Moreover, these bundles uphold bringing in neural organization models from notable profound learning systems like caffe, tensorflow and light. The specialists I had referenced above have distributed their CNN models as caffe models. Thusly, we will utilize the CaffeImporter import that model into our application.

## Age Recognition with CNN

This is practically like the sexual orientation identification part aside from that the relating prototxt record and the caffe model document are "deploy\_agenet.prototxt" and "age\_net.caffemodel". Moreover, the CNN's yield layer (likelihood layer) in this CNN comprises of 8 qualities for 8 age classes ("0-2", "4-6", "8-13", "15-20", "25-32", "38-43", "48-53" and "60-")

Preferably, Age Prediction ought to be drawn closer as a Regression issue since we are anticipating a genuine number as the yield. Notwithstanding, assessing age precisely utilizing relapse is testing. Indeed, even people can't precisely foresee the age dependent on taking a gander at an individual. Be that as it may, we have a thought of whether they are in their 20s or in their 30s. In view of this explanation, it is savvy to outline this issue as an order issue where we attempt to gauge the age bunch the individual is in. For instance, age in the scope of 0-2 is a solitary class, 4-6 is another class, etc. The Adience dataset has 8 classes separated into the accompanying age bunches [(0-2), (4-6), (8-12), (15-20), (25-32), (38-43), (48-53), (60-100)]. In this way, the age expectation network has 8 hubs in the last softmax layer demonstrating the referenced age ranges. It ought to be remembered that Age forecast from a solitary picture is definitely not an exceptionally simple issue to explain as the apparent age relies upon a ton of elements and individuals of a similar age may appear to be truly unique in different pieces of the world.

e-ISSN: 2395-0056

## 3.Data Required

So as to encourage the investigation old enough and sex acknowledgment, we give an informational collection and benchmark of face photographs. The information remembered for this assortment is planned to be as evident as conceivable to the difficulties of certifiable imaging conditions. Specifically, it endeavors to catch all the varieties in appearance, clamor, posture, lighting and that's only the tip of the iceberg, that can be anticipated from pictures taken without cautious planning or presenting.

The wellsprings of the pictures remembered for our set are Flickr collections, amassed via programmed transfer from iPhone5 (or later) PDA gadgets, and delivered by their creators to the overall population under the Creative Commons (CC) permit. Insights and information All out number of photographs: 26,580

All out number of subjects: 2,284

Number old enough gatherings/marks: 8 (0-2, 4-6, 8-13, 15-20, 25-32, 38-43, 48-53, 60-)

Sexual orientation names: Yes

In the wild: Yes

Subject marks: Yes

The registry contains the accompanying documents:

- faces.tar.gz (936M) Face pictures, edited
- aligned.tar.gz (1.9G) Face pictures, edited and adjusted utilizing our 2D, in-plain arrangement apparatus
- fold\_0\_data.txt fold\_4\_data.txt text records with lists to the five-crease cross approval tests utilizing all countenances
- fold\_frontal\_0\_data.txt fold\_frontal\_4\_data.txt same as above, however utilizing just faces in around frontal posture

www.irjet.net

e-ISSN: 2395-0056 p-ISSN: 2395-0072

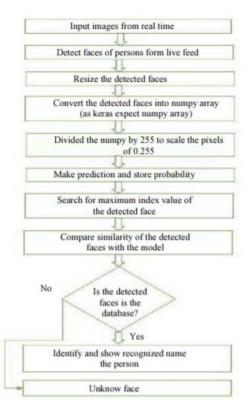
#### 4.Methods:

## • LBPH for Face Detection and Recognition

Volume: 07 Issue: 09 | Sep 2020

The processed utilized in our proposed framework can be clarified utilizing the accompanying flowchart. As we appeared in the above stream outline contribution to our program is a video (Wolf, 2018). The program works in three distinct stages to be specific face discovery, include extraction and the face acknowledgment stage for individual recognizable proof. In the primary stage, our program attempts to identify the appearances in the info recordings. At the point when the face is distinguished, the program draws a square shape and tracks the faces in the video (Yaseen et al., 2018; Rani and Prasath, 2017; Singh and Sahran, 2018). Recognition of appearances in a given video is autonomous in a video. When the face is recognized by the program, the following stage is to extricate the includes accurately to perceive the individual. We have prepared our model for a specific number of individuals by separating facial highlights from certain recordings. Presently with the assistance of the prepared model, in the last stages, our program attempts to perceive people in the video. After face acknowledgment, regardless of whether it is fruitful or not

It goes to the following stage i.e., individual recognizable proof.



## • Face Detection

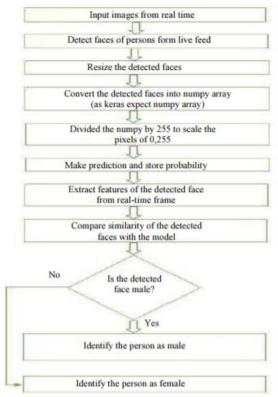
In PC vision writing, face discovery and acknowledgment is consistently one of the most huge examined themes. The fundamental motivation behind face identification and

acknowledgment of a face from a subjective picture that contains various testing issues. To assemble the Framework there are a great deal of difficulties considering the varieties in present, lighting, impediments and revolution of the picture, scaling element and appearance of the face.

Over the most recent couple of decades, many strategies have been proposed to and perceive the face. In this segment, we present two face identification and acknowledgment strategies specifically haar course classifier and Local Binary Example (LBP) classifier, the two strategies are investigated and assessed to pick the one strategy that suits our face acknowledgment objective. Clearly, the objective is to accomplish the best precision and computational proficiency also. In expansion, on the last aspect of this segment, we examined the most significant similitudes and contrasts of them and proposed one technique that is in the end better for our framework.

Haar Cascade Classifier: Haar course is clarified by two things haar-like highlights and course classifiers.


Haar-like component thinks about adjoining rectangular districts at a particular area in a location window, summarizes the pixel forces in every one of the districts and afterward figures the distinction between these aggregates.






Volume: 07 Issue: 09 | Sep 2020

www.irjet.net





## Feature Extraction Using LBPH Algorithm

Highlight Extraction Using LBPH Algorithm The fundamental incitement acknowledgment to recognize an individual and to distinguish the individual's face. Appropriate component from that individual's face should be separated which is extraordinary for that distinct individual, however that is hearty for the presence of facial changeability. Right highlights of the face ought to likewise be separated quick to make this measure quick. LBP strategy is utilized to extricate the privilege highlight for every individual which will discover the likenesses between faces in the video. Despite the fact that there are numerous of the LBP based strategy created to extricate highlights, we are utilizing Histogram Oriented Gradient (HOG).

Histogram Oriented Gradient (HOG): It is one of the highlight descriptor utilized in PC vision and picture handling. Histogram of arranged angles descriptor can be portrayed by the circulation of power angles or on the other hand edge bearings in a picture. The picture is separated into a little associated area called cells. A cell can contain a few pixels and for every one of the pixel, a histogram of a slope is made.

#### 5. RESULT:

In this part, the exploratory aftereffects of the usage are introduced. We have as of now examined the program works in the system segments. In this segment, we have given the subtleties about the outcomes acquired by us while utilizing this program against the absolute experiments. We have clarified the yield of every single experiment utilizing the screen captures of the yield gave by our program. While making this undertaking, we confronted a great deal of difficulties and we have attempted to limit it however much as could be expected of these issues. We assessed the proposed calculation on the constant video outline (utilizing LBPH and CNN).

e-ISSN: 2395-0056

p-ISSN: 2395-0072

#### 6. CONCLUSIONS

To identify a person, in this paper we have proposed both proposed Convolution Neural Networks (CNN) and Local Binary Patterns Histograms (LBPH) approach for extracting the features and matching the process for face detection, tracking and recognition. Note that the same methodology had been applied to any other task that builds on localization, such as face tracking, face detection separately and the same CNN methodology had been applied to gender estimation separately. We have first shown that current measures used in face detection, tracking and recognition jointly. We have proposed this method to identify a person specified by the use of particular facial feature extraction. A training model was considered as a collection of training images and a testing model was then obtained by our proposed technique.

## 7. FUTURE SCOPE

- 1. Recently we came across Quividi which is an AI software application which is used to detect age and gender of users who passes by based on online face analyses and automatically starts playing advertisements based on the targeted audience.
- 2. Another example could be AgeBot which is an Android App that determines your age from your photos using facial recognition. It can guess your age and gender along with that can also find multiple faces in a picture and estimate the age for each face.

## 8. REFERENCES

- opencv.org
- github.in
- https://www.learnopencv.com/
- https://talhassner.github.io/