

THE TRIBOLOGICAL BEHAVIOUR OF NANOPARTICLES MIXED **LUBRICATING OIL – REVIEW**

A. Thirumalaikumaran¹,

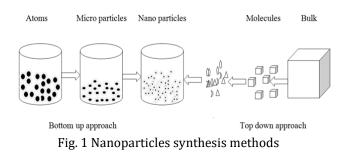
¹Assistant Professor, Department of Mechanical Engineering, EBET Group of Institutions, Kangayam, Tamilnadu, India

Abstract - The lubrication plays vital role in all machine components that prevent wear due to relative motion between the contact surfaces such as bearings, camshafts, piston, gearbox, lead screw and compressor. This review summarizes the recent development of nanoparticles (CuO, TiO₂, SiO₂, ZnO, Diamond, Al, etc.,) mixed with lubricating oil, preparation and evaluation methods of nanolubricant for the machine components. The recent researches in the nanolubricant are mainly focusing on improving the machine life and tribological properties. This paper is about the development of nanoparticles mixed with different lubricating oil to improve the tribological properties and lead to improved machine life.

Key Words: Nanoparticles, Lubricating oil, Tribology, Machine life.

1.INTRODUCTION

The word tribology is derived from the Greek word "tribos" meaning "rubbing", so the literal translation would be "the science of rubbing". Generally machine components, gears, camshaft, piston and bearings are running at the high speed under heavy load condition. Therefore lubricant is essential to reduce the temperature and extreme pressure at those conditions. The lubrication oil is blood of all mechanical components, because lubricating oil plays a major role in between the contacting surfaces to reduce friction and wear. There will be increase in machine life, efficiency and reduction of noise while adding the oil. A further investigation and development activities that have been growing explosively worldwide in the history of revolution in the nanotechnology is the 21stcentury. Nanoparticles are broadly categorised into (i) 0D spheres and clusters, (ii) 1D nanofibers, wires, and rods, (iii) 2D films, plates, and networks, (iv) 3D nanomaterials. It is applicable to many fields. Nanomaterials are synthesized by two different approaches: bottom up and top down. In bottom up approach, atomic size particles are converted into nanosize and minimum quantity of identical particle shape is obtained by many trials. In top down approach, bulk size is converted into nanosize particles with average quantity but desired particles shape are not in uniform as shown in figure 1.Different methods of manufacturing nanoparticles by both top down and bottom up techniques are shown in table 1.



1.1 Effect of Nanolubricant

The lubricating oil used in between the relative motion of two contacting surfaces which acts as a protective film layer to reduce the wear. Lubricating oil with nanoparticles provides four special effects (i) ball bearing effect between the contacting surfaces (Lee et al. 2009 [14]; Wu et al. 2007 [26]; Rapoport et al. 2002 [19]; Chinas-Castillo and Spikes 2003 [8]), (ii) Protective film to prevent friction and coating the rough surface (Hu Z Set al. 2002 [11]; Xiaodong Z et al. 2007 [28]; Ginzburg et al. 2002 [10]; Zhou Jet al. 1999 [31]; Rastogi et al. 2002 [20]), (iii) Mending effect: fulfilling the friction crack or asperities due to loss of mass (Liu et al. 2004 [15]; Lee et al. 2009 [14]), (iv) Polishing effect: roughness of the friction surface is reduced by abrasion assisted nanoparticles (Lee et al. 2009 [14]; Tao et al. 1996 [23]). The figure 2 shows the role of nanoparticles in the friction surface (Lee et al. 2009 [14])

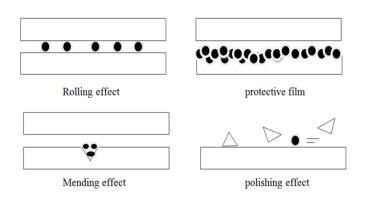


Fig. 2 Role of nanoparticles in the lubricating oil Figure 3 shows the effect of large size of nanoparticles between the asperities on shearing surfaces. If the length



	Top down Technique		Bottom up Technique	
	(size reduction)	(build up from small entities)		
1)	Lithography	1)	Vapour – phase techniques	
•	Conventional Lithography	•	Deposition techniques	
	a. Photolithography	a.	Vapour phase epitaxy	
	b. E- beam lithography (for mask	b.	Metal organic chemical vapour deposition	
	generation only)	с.	Molecular beam epitaxy	
٠	Next – generation lithography	d.	Plasma-enhanced chemical vapour deposition	
	a. Immersion lithography	e.	Atomic layer deposition	
	b. Lithography with lower	f.	Pulsed laser deposition	
	wavelengths than	g.	Sputtering	
	photolithography	h.	Evaporation	
	Extreme ultraviolet (soft X- ray	•	Nanoparticle/nanostructuredmaterialssynthesis	
	lithography		techniques	
		a.	Evaporation	
	X – ray lithography	b.	Laser ablation	
		с.	Flame synthesis	
	c. Lithography with particles	d.	Arc discharge	
	E-beam lithography	2)	Liquid – phase techniques	
		•	Precipitation	
	Focusedion-beam lithography	•	Sol – gel	
		•	Solvothermal synthesis	
٠	Nano imprint lithography	•	Sonochemical synthesis	
	a. Step-and-flaskimprint	•	Microwave irradiation	
	lithography	•	Reverse micelle	
٠	Soft lithography	•	Electrodepositing	
2)	Etching	3)	Self-assembly techniques	
٠	Wet etching	•	Electrostatic self – assembly	
٠	Dry etching	•	Self-assembled monolayers(SAMs)	
	a. Reactive ion etching	•	Langmuir-Blodgett formation	
	b. Plasma etching			
	c. Sputtering			
	Electrospinning			
4)	8			
٠	Mechanical milling			
٠	Cryomilling			
٠	Mechanochemical bonding			

Table 1 Common nano manufacturing n	methods
-------------------------------------	---------

scale of the shearing surface (h) is smaller than the radius of nanoparticles (r), it is too large to adhering, so they can easily escape from the contact zone and leads to poor lubrication. When the roughness length scales are larger than the radius of the nanoparticles, valleys between the asperities of the shearing surfaces can be filled with nanoparticles and artificially smoothening the shearing surfaces which provide improved tribological properties (Akbulut 2002 [2]).

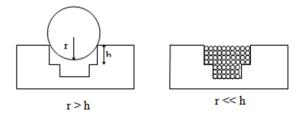


Fig. 3 The effect of large size of nanoparticles between the asperities of shearing surfaces

1.2 Role of Surfactant in Nanoparticles

The resulting nanoparticles synthesized by top down or bottom up approaches are inorganic components and lubricating oil are organic components. When the nanoparticles are mixed with lubricating oil the nanoparticles settled in the bottom of the flask. To avoid the accumulation, add capping agent in the nanoparticles, which converts inorganic to organic components shown in figure 4. Few capping agents available are shown in table 2 (Zhang et al. 2014 [30]) and various De-Agglomeration tools are shown in table 3

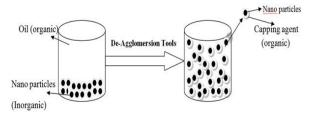


Fig. 4 Role of capping agent in the nanoparticles

2. CHARACTERIZATION TECHNIQUES

There are different characterization techniques available for nanoparticles synthesis process. Most of the investigations are performed using optical microscope (OM), energy dispersion of X-rays (EDX), scanning electron microscope (SEM) and transmission electron microscope (TEM).

2.1 Optical microscope

An optical microscope uses visible light (i.e. an electromagnetic radiation) and a system of lenses to magnify images of small samples. For this reason it is also called as light microscope. Optical microscopes are the oldest and simplest of all microscopes. The resolution limit of an optical microscope is imposed by the wavelength of the visible light. Visible light has the wave lengths between 400 and 700 nm. The resolving power of an optical microscope is around 0.2 µm to 200 nm.

2.2 X-Ray Diffraction (XRD) analysis

X-ray diffraction is a conventional technique for determination of crystallographic structure and morphology. There is increase or decrease in intensity with the amount of constituent. This technique is used to establish the metallic nature of particles gives information on translational symmetry size and shape of the unit cell from peak positions and information on electron density inside the unit cell, namely where the atoms are located from peak intensities.

2.3 Scanning electron microscopy (SEM) study

The Scanning electron micrographs of received powder and milled powder samples can be obtained using the scanning electron microscope. The images are taken in both secondary electron (SE) and back scattered electron (BSE) mode according to condition. Microscopic studies are to examine the morphology of particle size and micro structure are done by using scanning electron microscope (SEM) equipped with an energy dispersive X-ray (EDX) detector of Oxford data reference system. Micrographs are taken in suitable accelerating voltages for the best possible resolution using the secondary electron imaging.

2.4 Transmission electron microscopy (TEM) study

Transmission Electron Microscopy (TEM) is characterization tool for directly imaging nanomaterials to be obtained true to the size of particle or grain size, size distribution and morphology. TEM images shows that nanoparticles identify whether good dispersion has been achieved or agglomersion is present in the lubrication oil (Akbari et al. 2011 [1]). The samples for TEM have been prepared by mixing the powder with a small amount of pure acetone and stirring for 15 minutes. Two or three drops of the suspension is placed on carbon coated Cu grid and then well dried for 10 minutes before mounting the grid onto the TEM sample holder. Materials with electron densities that are significantly higher than amorphous carbon are easily imaged.

2.5 Tribological Tests

A tribology interacts with the conducting surfaces in relative motion and includes the analysis of friction, wear and lubrication. There are different methods available for the analysis of tribological behaviour of lubricating oil. From the literature, the following few methods are frequently used to conduct the test,

- 1. Four Ball Tester
- Block on Ring wear Tester 2.
- 3. Ball – on – Ring Wear Tester
- A Disc on Disc Tribotester 4.
- Pin on Disk Tribometer 5.

Nanoparticle	Capping agent	Base
		Liquid
Cu	Di alkyl dithiophosphate	Liquid
	(DDP)	paraffin
	EDTA	50CC oil
	Carbon- coating	PA06
TiO ₂	Stearic acid	Liquid
		paraffin
Nano –	Oleic acid	Liquid
diamond		paraffin
SiO ₂		
SiO ₂	Base – stabilized organic	PAO
	silane	
ZnO	Oleic acid	Paraffin
		oil
CeO ₂ ,TiO ₂	Tween, Span,	500SN
	Sodium	
	sodecylbenzenesulfonate	

Table 2 Nanoparticles related capping agent

2.5.1 Four Ball Testers

The Four Ball Tester can be used to determine Wear Preventive (WP) properties, Extreme Pressure (EP) properties and friction behaviour of lubricants. A rotating steel ball is pressed against three steel balls definitely held together and immersed in lubricant which is under test. The test of load, duration, temperature and rotational speed are set in accordance with standard test schedule. The Wear Preventive (WP) test also named as Anti Wear (AW) test the average scar diameter of bottom three balls are reported. The size of the scar shows the ability of the lubricant to reduce wear. A larger diameter indicates poor wear preventive property while a smaller indicates more wear preventive property. Further topography of the wear scar surface was observed by SEM.

2.5.2 Block on Ring wear Tester

A Block on Ring test determines the resistance of materials on metal - to - metal sliding wear. The block - on - ring testing machine is utilised to rank pair of materials according to their sliding-wear compatibility characteristics which replicates metal-to-metal wear. Results are reported as volume loss in cubic millimetres for both the block and the ring. Materials of higher wear resistance have lower volume loss. Friction coefficients may also be established during this test.

2.5.3 Ball - on - Ring Wear Tester

A ball - on - ring test determines the resistance of materials on metal - to - metal point contact similar to the block-onring wear tester.

2.5.4 A Disc - on - Disc Tribotester

A disc - on - disc was designed with two major plates, one is rotating plate connected with a servo motor and another plate is fixed with load cell. The testing machine also consists of a closed testing chamber with the lubricating oil where frictional surface was immersed. This type tester is used to evaluate the lubrication characteristics of lubricating oil (lubricating oil and nanoparticle mixed lubricating oil).

2.5.5 Pin-on-Disc Tribometer

A pin - on - disc tribometer consists of a stationary pin under an applied load in contact with a rotating disc. The pin can have any shape to simulate a specific contact, but spherical tips are often used to simplify the contact geometry. Coefficient of friction is determined by the ratio of frictional force to the loading force on the pin. The pin - on - disc test has proved that providing a simple wear and friction test for low friction coatings such as diamond, carbon coatings etc.

3. RESULTS

Currently, majority of the research efforts concerning the nanolubricants are devoted to the enhancing of tribological property of given lubricating oil than any other aspect of tribology, particularly with regards to the application of nanolubricant for machine components. The Table 4 and Table 5 provide results of chronological summary of selected important studies on nanolubricant that reported significant enhancement of tribology.



Table 3 Comparison of De-Agglomersion Tools for Nanoparticle Dispersion in Lubricating Oil

De-agglomersion tools	State of nanoparticles	Principle of operation	Advantages	Disadvantages
Mills (to include ball, stirred media, centrifuged and jet mills)	Mainly suitable For dry/ wet powders	Involves ultrafine Grinding process	Useful for large batches	Slow and inefficient
Stirring(magnetic or overhead stirring)	Liquid medium	An overhead stirring paddle, having rotational speed that is sufficient to create a vortex.	Breakage of nanoparticles Cheap/affordable	Inefficient Rarely result in de- agglomeration and often employed in order to improve homogeneity of dispersion.
High speed homogeniser	Liquid medium	The use of rotor stator generator probe; the rotor act as a centrifugal pump to recirculate the liquid and suspends the solids through the generator, where it will subjected to shear, impact collision and cavitation.	Suitable for large liquid sample up to 2500 ml	Never tested for nanoparticle dispersion.
High pressure homogeniser	Liquid medium	Shear and cavitation provided via increase in the velocity of pressurised liquid streams in micro channels	Highly efficient	Increase of temperature in the dispersion likely. Highly expensive
Ultrasound sonicating bath	Liquid medium	The use of ultra sound and cavitation activity in the bath.	Cheap/ affordable	Bath format less expensive (less shear) compared to probe format. Can alter nanoparticle architecture; increase temperature likely if dispersion is sonicated for long period. Highly variable performance at lower end of the market.
Ultrasound probe sonication or ultrasonic disruptor	Liquid medium	Similar to ultrasonic bath but aims to deliver more energy density in smaller volume in comparison to the corresponding bath format	Highly efficient	Probe tip disintegration can contaminate samples. Can alter nanoparticle architecture; temperature increase (even few minutes) in dispersion highly likely. Highly variable performance at lower end of the market.



S. No	Reference	Nanolubricant Used	Shape, Size and Structure	Synthesis of nanoparticles	Dispersion Method
1	Zhou et al. (2000)	Copper (Cu) nanoparticle with Liquid paraffin oil	Size: 8 nm Structure: FCC	Redox modification method.	Ultrasonic probe
2	Liu et al.(2004)	Copper (Cu) nanoparticle with 500SN lubrication oil	Shape: spherical or similar Size: 30 to 120 nm, mean diameter 50 nm	Electric arc plasma evaporation- deposition method.	Ultrasonically vibrator
3	Battez et al.(2006)	Zinc Oxide (ZnO) nanoparticle with polyalphaolefin (PAO6)	Shape: spherical Size: 20 nm	-	Ultrasonic probe
4	Battez et al.(2007)	Zinc oxide (ZnO),Copper oxide (CuO) and Zirconium Dioxide (ZrO2) nanoparticles with polyalphaolefin (PAO6)	1.ZnO - Shape: spherical Size: 20 nm 2.CuO - Shape: Nearly spherical Size: 30 - 50 nm 3. ZrO2 - Shape: Nearly spherical Size: 20 - 30 nm	-	Ultrasonic probe
5	Wu et al. (2007)	Copper oxide (CuO),Titanium dioxide (TiO ₂) and Diamond nanoparticles with two lubricating oils API-SF engine oil (SAE30 LB51153) and Base oil (SAE30 LB51163-11).	Shape: Spherical	CuO and TiO ₂ by Arc Spray Nanoparticle Synthesis System.	_
6	Yu et al. (2008)	Copper(Cu) nanoparticles with lubricating oil	Size: 20 nm Structure: FCC	Chemical reduction method	Ball milling agitation and ultrasonic probe method
7	Kao et al. (2009)	Titanium oxide nanoparticles with paraffin oil	Shape: Spherical Size: 50nm	Arc Submerged Nanoparticle Synthesis System (ASNSS)	-
8	Lee et al. (2009)	Fullerene nanoparticles with mineral oil	Size: 10 nm	-	Sonication method
9	Peng et al.(2009)	Diamond nanoparticles with liquid paraffin oil	Sizes: 110 and 232 nm	-	Ultrasonic treatment for 30 min
10	Chu et al. (2010)	Diamond nanoparticles with CPC R68 oil.	_	Detonation of explosives in a negative oxygen balance process	Supersonic re- dispersed process
11	Peng et al.(2010)	Aluminum nanoparticle with liquid paraffin oil	Size: 40 to 85 nm	-	Ultrasonic stirring for 30 min

Table 4 Review of Properties of Nanoparticles



International Research Journal of Engineering and Technology (IRJET)Volume: 04 Issue: 04 | Apr -2017www.irjet.net

e-ISSN: 2395 -0056 p-ISSN: 2395-0072

RJET Volume: 04 Issue: 04 Apr -201	7	
--------------------------------------	---	--

12	Peng et al.(2010)	Silicon dioxide nanoparticles with liquid paraffin oil	Shape: Spherical	sol-gel method	Ultrasonic stirring for 30 min
13	Sarma et al. (2011)	Copper (Cu) and Titanium dioxide (TiO ₂) nanomaterials with SAE 20 W 40 lubricating oil	Size: Copper < 50 nm Titanium dioxide < 25 nm	-	Ultrasonic de- agglomerator (Sonicator)
14	Wu et al. (2011)	Titanium dioxide (TiO ₂) nanoparticles with SAE 10 W 40 lubricating oil.	Size: 59nm	Arc Submerged Nanoparticle Synthesis System (ASNSS)	_
15	Asrul et al. (2013)	Copper oxide nanoparticles with Liquid Paraffin SAE 15W-40 oil	Shape: Spherical Size: 50nm	-	Ultrasonic bath
16	Binu et al. (2014)	Titanium dioxide nanoparticles with SAE30 engine oil	Size < 100 nm	-	Ultrasonication and mechanical agitation
17	Wan et al. (2015)	Boron nitride nanoparticles with lubricating oil SE 15W-40	Shape: disk-like Size: 120nm	-	High shear homogenizer
18	Bhaumik et al. (2015)	CuO nanoparticles and graphite macro particles with mineral oil 460cSt	Size: 25 -55 nm	-	Sonicator
19	Laad et al. (2016)	Titanium oxide nanoparticles with mineral based multi-grade engine oil Servo 4T Synth 10W-30	Shape : Sphere Size 10–25 nm	-	Chemical shaker

Table 5 Review of Testing and Results of Nanolubricant

		Testing Methods		
S. No	Reference	Nano particles Characterizati on	Tribology	Result
1	Zhou et al. (2000)	(TEM),electron diffraction (ED)	Four-ball machine.	Cu nanoparticles as an oil additive, have better antiwear, friction- reduction properties and load-carrying capacity than compare to zinc dialkydithiophosphate(ZDDP).
2	Liu et al.(2004)	SEM((XL30), Scanning Tunnelling Microscopy STM(CSPM9100),TEM	Pin-on-Disk	The nanolubricant of copper particle is applied to the frictional surfaces (Pin and Disc). Surface is exposed by SEM and STM in which the copper nano-particles are deposited in the friction surface and the oil contributes to the mending effect.
3	Battez et al. (2006)	SEM (JEOL- 6100), Energy	Anti-wear (Falex Roxana	ZnO nanoparticles doesn't act as an anti-wear agent because of soft/ductile particles is plastically compressed which depends upon load in the steel surface. The soft/ductile particles can cause damage



JET	Volume:	04 Is	sue: 04	Apr	-2017
-----	---------	-------	---------	-----	-------

www.irjet.net

		dispersive spectrometry (EDS)	four-ball machine (ASTM D4172)), Extreme pressure tests (Stanhope Seta Shell Four-Ball (ASTM D2783))	on the hard particles. However, in EP conditions from the initial seizure load, wear is decreased.
4	Battez et al.(2007)	SEM (JEOL- 6100), Optical Microscope, Energy dispersive spectrometry (EDS)	Extreme pressure tests (Stanhope Seta Shell Four-Ball (ASTM D2783))	1. External Pressure behaviour of a lubricant is not only ranked by Load-wear Index(LWI) because there are some cases with better LWI having worse Wear scar diameter(WSD) at ISL. 2. All the three nanoparticle suspensions improve the EP properties of PAO 6. Among these PAO 6 + CuO suspensions exhibited the best EP behaviour, the highest LWI and lowest WSD at ISL. 3. At 0.5% of ZnO and 0.5% of CuO of PAO 6, the nanoparticle deposition concentrations on the wear scars are equalled. 4. The concentration of ZrO ₂ nanoparticle deposition on wear scars was lower than nanoparticle content in PAO 6 in all cases. 5. The EP results of tested suspensions were related to the size and hardness of the nanoparticles. CuO, which has low bulk hardness than the ball's material and the largest nanoparticles, exhibit the best EP behavior; ZnO, with the same bulk hardness as CuO and lower nanoparticle size, showed intermediate EP results; and ZrO ₂ with an intermediate size and highest bulk hardness, exhibited the worst EP behaviour of all.
5	Wuet al. (2007)	TEM(JEOLJSM- 1200EX), Optical microscope (OM), SEM (HITACHI S - 4700) and Energy dispersion of X- rays (EDX)	Plint -TE77 reciprocati ng sliding friction tribotester.	 Additives in lubricating oils exhibit good friction reduction and anti-wear behavior, especially for CuO. For the friction-reduction test, CuO + SF oil and CuO + Base oil gives the friction coefficients reduction of 18.4 and 5.8% respectively when compared to the oils without nanoparticles. This might be attributed to the viscosity effect at low temperature and the rolling effect at high temperature. The sphere-like nanoparticles is changed from sliding to rolling movement. Due to this friction coefficient can be reduced. For the anti-wear test, when CuO was added to the SF oil and the Base oil, the worn scar depths were decreased by 16.7 and 78.8%, respectively, as compared to the oils without nanoparticles.
6	Yu et al. (2008)	Worn surfaces SEM, EDS and XPS	Four-ball tester.	 Cu nanoparticles as additives can effectively improve the lubricating properties of 50CC oil. Local high temperature and high pressure due to direct contact of two surfaces initiate melting of Cu nanoparticles and forming a copper protective film with low nano- hardness and elastic modulus on the worn surface. The formation of copper film separates two friction surfaces and avoids their direct contacts. Furthermore, the low hardness of the film results in the reduction of friction, while the low elastic modulus increases the elastic deformation of the



International Research Journal of Engineering and Technology (IRJET)

IRJET Volume: 04 Issue: 04 | Apr -2017

www.irjet.net

e-ISSN: 2395 -0056 p-ISSN: 2395-0072

				contact surface and reduces wear.
7	Kaoet al. (2009)	optical microscope (OM), X-ray diffraction (XRD, MAC- MXP18), TEM,(JEOL JSM- 1200EX2 and Hitachi-H7100)	ATE- 77Reciproc al Tribological Testermade byCameron -Plint Tribology Limited, England,	 TiO₂ (solid-liquid mixture) is home-made nanofluid. It contains spherical particles and exhibited excellent suspension characteristics. Spherical nanoparticles provide good rolling to reduce friction between two parallel specimens – especially at low temperature, when moving parts just begin to show serious wear and also result in reducing the coefficient of friction. Nanoparticles can fix or fill rough cracks in a metal wall surface so reducing the coefficient of friction.
8	Lee et al. (2009)	SEM,Atomic force microscope (AFM)	Disc-on- disc tester	1. The enhancement of lubrication property in the nano-oils is also resulted from the surface modification by the presence of abrasive nanoparticles2. To separate the surface enhancement effect, the specimen employed in the nano oil friction test was reused in new mineral oil based3. Surface modification occurred by nanoparticle abrasion significantly improves the lubrication property.
9	Peng et al.(2009)	Scanning electron microscopy (SEM), Infrared spectroscopy (IR).	Ball-on-ring wear tester	 The tribological properties are best under 0.5 wt. % concentration of the nanodiamond and worse for above 0.5 wt. %. Even though the 0-100nm core aggregates are extremely tight and could not be broken up by any known method of de-aggregation, using the 110nm diamond nanoparticles can enhance the tribology properties. Diamond nanoparticles as an additive in liquid paraffin has excellent load carrying capacity and good extreme tribological property.
10	Chuet al. (2010)	TEM	A blocks- on-ring	 Addition of the nano-diamond particles will result in an improvement of anti-scuffing performance in the oil samples and also reduce the number of a surface failure, attributed to the scuffing. A large reduction in the friction appeared after adding 2% or/and 3% of the nano-diamond lubricant additive in the base oil.
11	Peng et al.(2010)	SEM and energy dispersive spectrometer analyses	Ball-on-ring wear tester	 Aluminum nanoparticles added Liquid paraffin has better tribological properties in terms of load-carrying capacity, antiwear and friction reduction than pure liquid paraffin. The optimal concentration of aluminum nanoparticles that minimizes the wear scar diameter and friction coefficient of 0.5 wt%. The aluminum nanoparticles forms thin physical tribo film between rubbing faces, which cannot only bear the load but also separate the surfaces
12	Peng et al.(2010)	SEM,EDS and AFM	Ball-on-ring wear tester	 The tribological properties are optimal when the concentration of the nano SiO₂ is 0.05-0.5 wt% and are worsened when the concentration exceeds 0.5 wt%. Testing result shows that small size SiO₂nanoparticles as an additive in liquid paraffin have excellent load carrying capacity and good tribological properties.



IRJET Volume: 04 Issue: 04 | Apr -2017

www.irjet.net

p-ISSN: 2395-0072

				3. SEM, EDS, and AFM analyzed that thin tribofilm of SiO_2 nanoparticles formed between rubbing faces. The nanoparticles not
				only bear the load but also separate the surfaces dominating the reduction in wear and friction.
13	Sarma et al. (2011)	-	Four stroke two wheeler (Hero- Honda)	1. The assessment of life of the nano lubricant with Cu and TiO_2 in terms of total mileage is still a matter of further examination. 2. It is found to yield fuel economy promoting fuel conservation in view of the increasing number of two and four stroke motorbikes on the road. The technology is still to be developed to inhibit unwanted agglomeration of Cu nano over a period of time in the lubricant. 3. The study indicates that if nanochemistry offers a solution to this problem, the dispersion with 20-50 nm Cu and TiO_2 stands fairly a good chance in the lubrication technology as applied to I.C. engines in general.
14	Wu et al.(2011)	TEM (Hitachi H- 7100)	Reciprocati ng sliding friction tribotester	1. TiO_2 nanofluid produced from ASNSS can be used as additive in lubrication oil and performs good friction reduction behavior. However for the application in IC engine, it exhibits some difficulties. 2. The important feature of engine oil is to endure high temperature and high agitation. In such engine oil environment, an additive of nanofluid of TiO_2 in ethylene glycol formed gelation on the surface of engine components. 3. This problem was solved by dispersing the nanoparticles in paraffin oil during the manufacturing process rather than in ethylene glycol. 4. Smaller particle size exhibits better performance of friction- reduction; however TiO_2 in paraffin oil nanofluid cannot achieve the particle size as small as that in ethylene glycol and hence the improvement of friction reduction is minimal. Future work should be focused on particle size reduction.
15	Asrul et al. (2013)	Optical microscope	Four-ball machine	 Copper Nanoparticle as additives in liquid paraffin can effectively improve the lubricating properties in suspensions. The formation of copper film separates two friction surfaces and avoids their direct contacts. Furthermore, the low hardness of the film results in the reduction of friction, while the low elastic modulus increase the elastic deformation of the contact surface and reduces wear. Suspension of 3% CuO nanoparticle content with modified exhibited the best friction coefficient at 0.13 and nanoparticle content of 0.2 % CuO modified showed the better result for wear scar diameter results at 590 mm. The results indicate that the higher concentrate of CuO gives the better tribological properties and surface modification inferred that a protective film with lower elastic modulus and hardness.
16	Binu et al. (2014)	SEM	Modified Krieger- Dougherty viscosity model	The load carrying capacity of the journal bearing is operated on TiO_2 based nanolubricant at a constant volume fraction is also found to increase with higher nanoparticle aggregate packing ratios. Simulated results reveal that increasing the particle packing fraction from 7.77 to 10 will leads to increasing 35 % of load carrying capacity for a TiO_2 nanoparticle concentration of 0.015 volume fraction.
17	Wan et al. (2015)	X-Ray Diffractometer	Disk-on- disk tribo-	1. In this paper, lubricant oils containing BN nanoparticles with different concentration were formulated and
© 201	7, IRJET	Impact Factor	value: 5.181	ISO 9001:2008 Certified Journal Page 3226



T Volume: 04 Issue: 04 | Apr -2017

www.irjet.net

p-ISSN: 2395-0072

18	Bhaumik et al. (2015)	(XRD). TEM (JEM-2100), SEM	tester (Model MRS-10A, Shandong, China) Pin-on-disk	 showed good stability for more than two weeks. Then their viscosities and tribological performances were studied. 2. The viscosities of both the base oil and nano-BN oils are decreased sharply with increasing temperature and no significant distinct between them were found. 3. The nano BN oils could significantly improve the anti-friction and anti-wear properties of the base oil and lower nanoparticle concentration exhibited better tribological performance. 4. The patching mechanism of the BN nanoparticles on the worn surface are confirmed by the EDS results and an effective concentration was proposed to be around 0.1wt.%. 1. Mechanisms such as rolling, mending and protective layer formation of nanoparticles between the mating surfaces could be responsible for reducing the specific wear rate and COF. 2. Roughness's of the pins increased in all cases but were less in case of graphite (0.2 wt. %) and CuO (0.2 wt.%) as compared to that of
				pure mineral oil.
19	Laad et al. (2016)	UV spectrometer	Pin-on-disc type tribometer (DUCOM TR-20)	 Experimental studies report that the deposition of TiO₂ nanoparticles on the rubbing surfaces improves the tribological properties of the base lubrication oil exhibiting reduction in friction and wear. The wear of Aluminium alloy (Al 25) was observed to be increasing with an increased value of load. However the wear was significantly reduced with TiO₂ nanoparticles as additives for the same load value. Thus, TiO₂ nanoparticles can be used as a multifunctional additive.

4. CONCLUSIONS

This paper has summarised an overview of the recent developments in tribological study of nanoparticles mixed with lubricating oil, including the preparation methods, evaluation methods and their performance in the machine components. In the above literature we studied that

1. Nanoparticles are synthesized using bottom up approach to achieve uniform particle size and shape. The sphere shape nanoparticles have better rolling effect between the surfaces and reduce the coefficient of friction.

2. Generally, nanoparticles agglomerate in the base oil. To avoid agglomeration capping agent (surfactants) is provided in the nanoparticles with the help of sonication or ultrasonic bath.

3. The role of nanoparticles in the lubricant is to provide ball bearing effect, protective film, mending effect and polishing effect on the contacting surfaces. It is used to improve the tribological properties of extreme pressure and anti-wear. The machine efficiency and service life can also be improved.

ACKNOWLEDGEMENT

The authors acknowledge the support of their Institution to carry out this work.

REFERENCES

- Akbari B, Tavandashti M P, Zandrahimi M (2011) Particle Size Characterization of Nanoparticles – A Practical approach. Iranian Journal of Materials Science and Engineering 8(2): 48 - 56.
- [2] Akbulut M (2012) Nanoparticle based lubrication systems. Journal of Powder Metallurgy & Mining: 1(1).
- [3] Asrul M, Zulkifli N W M, Masjuki H H, Kalam M A (2013) Tribological properties and lubricant mechanism of Nanoparticle in Engine Oil. Procedia Engineering 68: 320 - 325.
- [4] Battez A H, Gonzalez R, Felgueroso D, Fernández J E, del RocíoFernández, M, García M A, Penuelas I (2007) Wear prevention behaviour of nanoparticle suspension under extreme pressure conditions. Wear 263(7):1568 - 1574.
- [5] Battez A H, Rico J F, Arias A N, Rodriguez JV, Rodriguez RC, Fernandez J D (2006) The tribological behaviour of ZnO nanoparticles as an additive to PAO6. Wear 261(3): 256 263.
- [6] Bhaumik, S, Pathak S D (2015) Analysis of Anti-Wear Properties of CuO Nanoparticles as Friction Modifiers in Mineral Oil (460cSt Viscosity) Using Pin - On - Disk Tribometer. Tribology in Industry 37(2): 196 - 203.
- [7] Binu K G, Shenoy B S, Rao D S, Pai R (2014) A variable viscosity approach for the evaluation of load carrying capacity of oil lubricated journal bearing with TiO2

nanoparticles as lubricant additives. Procedia Materials Science 6:1051 - 1067.

- [8] Chinas-Castillo F, Spikes HA (2003) Mechanism of action of colloidal solid dispersions. Transactions-American Society of Mechanical Engineers Journal of Tribology 125(3): 552 - 557.
- [9] Chu H Y, Hsu W C, Lin J F (2010) The anti-scuffing performance of diamond nano-particles as an oil additive. Wear 268(7): 960 967
- [10] Ginzburg B M, Shibaev L A, Kireenko O F, Shepelevskii A A, Baidakova M V, Sitnikova A A (2002) Antiwear Effect of Fullerene C60 Additives to Lubricating Oils. Russian journal of applied chemistry 75(8): 1330 - 1335.
- [11] Hu Z S, Lai R, Lou F, Wang L, Chen Z, Chen G, Dong J X (2002) Preparation and tribological properties of nanometer magnesium borate as lubricating oil additive. Wear 252(5): 370 - 374.
- [12] Kao M J, Lin C R (2009) Evaluating the role of spherical titanium oxide nanoparticles in reducing friction between two pieces of cast iron. Journal of Alloys and Compounds 483(1): 456 459.
- [13] Laad M, Jatti V K S (2016) Titanium oxide nanoparticles as additives in engine oil. Journal of King Saud University - Engineering Sciences
- [14] Lee K, Hwang Y, Cheong, S, Choi Y, Kwon L, Lee J, Kim SH (2009) Understanding the role of nanoparticles in nanooil lubrication. Tribology Letters 35(2): 127 - 131.
- [15] Liu G, Li X, Qin B , Xing D, Guo Y, Fan R (2004) Investigation of the mending effect and mechanism of copper nano-particles on a tribologically stressed surface. Tribology Letters 17(4): 961-966.
- [16] Peng D X, Chen C H, Kang Y, Chang Y P, Chang S Y (2010) Size effects of SiO2 nanoparticles as oil additives on tribology of lubricant. Industrial Lubrication and Tribology 62(2):111 - 120.
- [17] Peng D X, Kang Y, Chen C H, Chen Fu-chunShu S K (2009) The tribological behavior of modified diamond nanoparticles in liquid paraffin. Industrial Lubrication and Tribology 61(4): 213 - 219.
- [18] Peng D X, Kang Y, Chen S K, Shu F C, Chang Y P (2010) Dispersion and tribological properties of liquid paraffin with added aluminum nanoparticles. Industrial Lubrication and Tribology 62(6): 341 - 348.
- [19] Rapoport L, Leshchinsky V, Lvovsky M, Nepomnyashchy O, Volovik Y, Tenne R (2002) Mechanism of friction of fullerenes. Industrial lubrication and tribology 54(4): 171 - 176.
- [20] Rastogi R B, Yadav M, Bhattacharya A (2002) Application of molybdenum complexes of 1-aryl-2, 5-

dithiohydrazodicarbonamides as extreme pressure lubricant additives. Wear 252(9): 686 - 692.

- [21] Rico E F, Minondo I, Cuervo D G (2007) The effectiveness of PTFE nanoparticle powder as an EP additive to mineral base oils. Wear 262(11):1399-1406.
- [22] Sarma P K, Srinivas V, Rao V D, Kumar A K (2011) Experimental study and analysis of lubricants dispersed with nano Cu and TiO2 in a four-stroke two wheeler. Nanoscale research letters 6(1): 233.
- [23] Tao X, Jiazheng Z, Kang X (1996) The ball-bearing effect of diamond nanoparticles as an oil additive. Journal of Physics D Applied Physics 29(11): 2932.
- [24] Theivasanthi T, Alagar M (2010) X-ray diffraction studies of copper nanopowder. arXiv preprint arXiv:1003.6068.
- [25] Wan Q, Jin Y, Sun P, Ding Y (2015) Tribological behaviour of a lubricant oil containing boron nitride Nanoparticles. Procedia Engineering 102: 1038 - 1045.
- [26] Wu Y Y, Kao M J (2011) Using TiO2 nanofluid additive for engine lubrication oil. Industrial Lubrication and Tribology 63(6):440 - 445.
- [27] Wu YY,Tsui WC, Liu TC (2007) Experimental analysis of tribological properties of lubricating oils with nanoparticle additives. Wear 262 (7): 819 - 825.
- [28] Xiaodong Z, Xun F, Huaqiang S, Zhengshui H (2007) Lubricating properties of Cyanex 302 - modified MoS2 microspheres in base oil 500SN. Lubrication Science 19(1):71 - 79.
- [29] Yu H L, Yi XU, Shi P J, Xu B.S, Wang X L, Qian L I U (2008) Tribological properties and lubricating mechanisms of Cu nanoparticles in lubricant. Transactions of Nonferrous Metals Society of China 18(3): 636 - 641.
- [30] Zhang Z J, Simionesie D, Schaschke C (2014) Graphite and hybrid nanomaterials as lubricant additives. Lubricants 2(2): 44 - 65.
- [31] Zhou J, Wu Z, Zhang Z, Liu W, Xue Q (2000) Tribological behavior and lubricating mechanism of Cu nanoparticles in oil. Tribology Letters 8(4): 213 - 218.
- [32] Zhou J, Yang J, Zhang Z, Liu W, Xue Q (1999) Study on the structure and tribological properties of surfacemodified Cu nanoparticles. Materials Research Bulletin 34(9): 1361 - 1367.