

# WSN-Based Smart Sensors and Actuator for Power Management in

# **Intelligent Buildings**

**Dumbare Dhanashri Ashok** 

Student, Dept. of E&TC Engineering, S.N.D. college, Nasik, Maharashtra, India

Abstract - The design and development of a smart smart home wireless system implication by having a new monitoring and controlling system for household electrical appliances in real time has been reported in this The system principally monitors electrical paper. parameters of household appliances such as volt- age GSM and GPRS help Japan to create smart homes that and current and subsequently calculates the units of power improve energy management and efficiency [1]. consumed. The novelty of this system is the implementation of the controlling mechanism of appliances in different ways like by server or by user. The smart meters by 2015 in the United States, and it is a realistic user can control the home appliances by sending message to GSM module or using server data. The developed system is a low-cost and flexible in operation and thus can save electricity expense of the consumers. The prototype has been extensively tested in real-life situations and experimental results are very encouraging.

Key Words: Energy management, home automation, intelligent control system, wireless sensor network.

#### **1.INTRODUCTION**

It is foreseen that service and personal care wireless mechatronic systems will become more and more ubiquitous at home in the near future and will be very useful in assistive health care particularly for the elderly meters predicting the usage of power consumption [4]and disabled people . Wireless mechatronic systems consist of [8]. How- ever, a low-cost, flexible, and robust system to numerous spatially distributed sensors with limited data continuously monitor and control based on consumer collection and processing capability to monitor the requirements is at the early stages of development. In this environmental situation. Wireless sensor networks (WSNs) study, we have designed and implemented a GSM and GPRS have become increasingly important because of their ability to based intelligent home energy management and control monitor and manage situational information for various service. We used the GSM and GPRS technology for intelligent services. Due to those advantages, WSNs has been networking and communication, because it has low-power applied in many fields, such as the military, industry, and low-cost characteristics, which enable it to be widely environmental monitoring, and healthcare.

The WSNs are increasingly being used in the home for energy controlling services. Regular household appliances are monitored and controlled by WSNs installed in the home. New technologies include cutting-edge advancements in information technology, sensors, metering, transmission, distribution, and electricity storage technology, as well as providing new information and flexibility to both consumers and providers of electricity. The GSM and GPRS wireless communication platform is presently examining Japan's new

initiative with Japan's Government that will evaluate use of the forthcoming GSM, Internet Protocol (IP) specification,

It is expected that 65 million households will equip with estimate of the size of the home energy management market [2].

There are several proposals to interconnect various domestic appliances by wireless networks to monitor and control such as provided in [3], [4]. But the prototypes are verified using test bed scenarios. Also, smart meter systems like [4]–[6] have been designed to specific usages particularly related to geo- graphical usages and are limited to specific places. Different information and communication technologies integrating with smart meter devices have been proposed and tested at different flats in a residential area for optimal power utilization [7], [8], but individual controlling of the devices are limited to specific houses.

There has been design and developments of smart used in home and building environments.

The paper focuses on human-friendly technical solutions for monitoring and easy control of household appliances. The in- habitant's comfort will be increased and better assistance can be provided. This paper emphasizes the realization of monitoring and controlling of electrical appliances in many ways.

The developed system has the following distinct features.

1) Using GSM and GPRS technology, the household



appliances are controlled either remotely or this section is fed to microcontroller board to supply automatically with the help of fabricated smart operating voltage. sensing unit.

- 2) Microprocessor/microcontroller is used to design of smart sensing unit which is used as a processing unit at the sensing end.
- 3) Flexibility in controlling the appliances: Depending on the user requirements, appliances can be monitored and controlled in different ways.

## **2. SYSTEM DESCRIPTION**

The system has been designed for measurement of electrical pparameters of household appliances. Important functions to the system are the ease of modeling, setup, and use. From the consumer point of view, electrical power consumption of various appliances in a house along with supply voltage and current is the key parameter. Fig-1 shows the functional description of the developed system to monitor electrical parameters and control appliances based on the consumer requirements.

The measurement of electrical parameters of home appliances is done by interfacing with fabricated sensing modules. The details of the design and development of the sensing modules are provided in the following sections. The output signals from the sensors are integrated and connected to energy meter module for transmitting electrical parameters data. In this project the controller automatically finds the temperature value. When the temperature value is exceeds the threshold value the fan will automatically ON. Voltage sensing circuit, current sensing circuit will show the voltage & current of BULB . Energy meter will show units consumption of the devices. Through GPRS server we can ON or OFF the loads at any time. And how much of electricity is consumed by the loads that information also post in to server by using of GPRS module. Through GSM module we can on OFF the load by sending message

By analyzing the power from the system, energy consumption can be controlled. An electricity tariff plan has been set up to run various appliances at peak and off-peak tariff rates. The appliances are controlled either automatically or manually. The smart power metering circuit is connected to mains 240 V/50 Hz supply. Fig-2 shows different appliances connected to the developed smart sensing system.

This regulated 12V is generated by stepping down the voltage from 230V to 18V now the step downed ac voltage is being rectified by the Bridge Rectifier using 1N4007 diodes. The rectified ac voltage is now filtered using a C' filter. Now the rectified, filtered D.C. voltage is fed to the Voltage Regulator. This voltage regulator provides/allows us to have a Regulated constant Voltage which is of +12V. The rectified; filtered and regulated voltage is again filtered for ripples using an electrolytic capacitor  $100\mu$ F. Now the output from

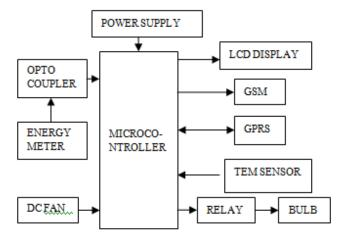


Fig-1: Functional block diagram of the system.

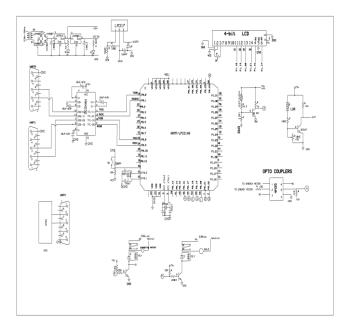


Fig-2: Schematic

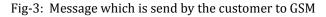
By analyzing the power from the system, energy consumption can be controlled. An electricity tariff plan has been set up to run various appliances at peak and off-peak tariff rates. The appliances are controlled either automatically or manually (local/remotely). The smart power metering circuit is connected to mains 240 V/50 Hz supply. Fig-2 shows different appliances connected to the developed smart sensing system.



# 4. RESULT

The project is having the facility of getting the voltage, current and power units reading at any time on the server. GSM.

Ś	▼⊿ 🗎 10:21
← 70289 22425	د 📎 :
	@BULB1 ON* ≌ airtel - 13 May
	@FAN ON* ⊯ airtel - 13 May
	<b>@FAN OFF*</b> ⊯ airtel - 13 May
	@FAN OFF*
Type message	$\geq$



PROJECT RESULT		
UNITS 001		
TEMPARATURE 036		
VOLTEGE 207		
CURRENT 003		

Fig-4: Data shown on server

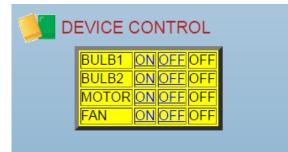


Fig-5: Home appliances can be control from server

### **3. CONCLUSIONS**

A smart power monitoring and control system has been designed and developed toward the implementation of an intelligent building. The developed system effectively

monitors and controls the electrical appliance usages at an elderly home.

Thus, the real-time monitoring of the electrical appliances The Fig-3 show the message which is send by the customer to can be viewed through a website. The system can be extended for monitoring the whole intelligent building. We aim to determine the areas of daily peak hours of electricity usage levels and come with a solution by which we can lower the consumption and enhance better utilization of already limited resources during peak hours.

> The sensor networks are programmed with various user interfaces suitable for users of varying ability and for expert users such that the system can be maintained easily and interacted with very simply. This study also aims to assess consumer's response toward perceptions of smart grid technologies, their advantages and disadvantages, possible concerns, and overall perceived utility.

### REFERENCES

- [1] ZigBee alliance examining Japan's new smart home recommendations (accessed on 8 Aug., 2012). [Online]. Available: http://www.smartmeters.com/the-news/3449-zigbee-alliance
- [2] The costs and benefits of smart meters for residential customers (accessedonApr.2012).[Online].Available:http://www.edisonfoundation.ne t/

ieee/Documents/IEE BenefitsofSmartMeters Final.pdf.

- [3] L. Li, H. Xiaoguang, H. Jian, and H. Ketai, "Design of new architecture of AMR system in Smart Grid," in Proc. 6th IEEE Conf. Ind. Electron. Appl., 2011, pp. 2025-2029.
- [4] E. Andrey and J. Morelli, "Design of a smart meter techno-economic model for electric utilities in Ontario," in Proc. IEEE- Electric Power Energy Conf., 2010, pp. 1-7.
- [5] D. Man Han and J. Hyun Lim, "Smart home energy management system using IEEE 802.15.4 and zigbee," IEEE Trans. Consumer Electron., vol. 56, no. 3, pp. 1403-1410, Aug. 2010.
- [6] V. N. Kamat, "Enabling an electrical revolution using smart apparent energy meters & tariffs," in Proc. Annu. IEEE India Conf., 2011, pp. 1-4
- [7] F. Benzi, N. Anglani, E. Bassi, and L. Frosini, "Electricity smart meters interfacing the households," IEEE Trans. Ind. Electron., vol. 58, no. 10, pp. 4487-4494, Oct. 2011.
- [8] I. Kunold, M. Kuller, J. Bauer, and N. Karaoglan, "A system concept of anenergy information system in flats using wireless technologies and smart metering devices," in Proc. IEEE 6th Int. Conf. Intell. Data Acquisition Adv. Comput. Syst., 2011, pp. 812-816.
- [9] Triacs-BT 138 Series, Philips Semiconductors (accessed on 8 Jan. 2012).[Online]. Available: http://docsasia.electrocomponents.com /webdocs/0b4b/0900766b80b4bf38.pdf
- [10] J. Han, C. S. Choi, and I. Lee, "More efficient home energy management based on zigbee communication and infrared remote system controls,"IEEE Trans. Consumer Electron., vol. 57, no. 1, pp. 85-89, Feb. 2011.
- [11] K. Gill, S. H. Yang, F. Yao, and X. Lu, "A zigbee-based home automation system," IEEE Trans. Consumer Electron., vol. 55, no. 2, pp. 422-430, May 2009.
- [12] M. S. Pan, L. W. Yeh, Y. A. Chen, Y. H. Lin, and Y. C. Tseng, "A WSNbased intelligent light control system considering user activities and profiles," IEEE Sensors J., vol. 8, no. 10, pp. 1710–1721, Oct. 2008.



- [13] G. Song, Z. Wei, W. Zhang, and A. Song, "A hybrid sensor network system for home monitoring applications," IEEE Trans. Consumer Electron., vol. 53, no. 4, pp. 1434–1439, Nov. 2007.
- [14] C. Suh and Y. B. Ko, "Design and implementation of intelligent home control systems based on active sensor networks," IEEE Trans. Consumer Electron., vol. 54, no. 3, pp. 1177–1184, Aug. 2008.
- [15] K. D. Nguyen, I. M. Chen, Z. Luo, S. H. Yeo, and H. B. L. Duh, "A wearable sensing system for tracking and monitoring of functional arm movement," IEEE /ASME Trans. Mechatronics, vol. 16, no. 2, pp. 213220, Apr. 2011.
- [16] W. Huiyong, W. Jingyang, and H. Min, "Building a smart home system with WSN and service robot," in Proc. 5th Int. Conf. Measuring Technol. Mechatronics Autom., Hong Kong, China, 2013, pp. 353–356.