

# **ADVANCED TRAFFIC VIOLATION BY IOT**

Y.V. Sravan<sup>1</sup>, T. Karthikeya<sup>2</sup>, G. Ravikumar<sup>3</sup>, K. Raviteja<sup>4</sup> & Dr. K. R K Varaprasad<sup>5</sup>

<sup>1234</sup>Undergraduate students, Department of Electrical and Electronics, Aditya College of Engineering and Technology, Kakinada <sup>5</sup>Associate Professor, Department of Electrical and Electronics Engineering, Aditya College of Engineering & Technology, Kakinada, Andhra Pradesh \*\*\*

**Abstract** - The essential point of this task is to foster a high level Criminal traffic offense Framework to address the heightening issue of street rule infringement. In the ongoing situation, the rising populace and gridlock make it trying to physically distinguish vehicles disrupting traffic norms. Perceiving the need for robotized checking, this proposed brilliant framework will proficiently track and record occasions of criminal traffic offenses. By producing far reaching information at the hour of the episode, the framework will consequently send this data to the Provincial Vehicle Office (R.T.O) for additional investigation. This information will engage R.T.O officials to make quick and suitable moves against the wrongdoers, adding to upgraded street security and better traffic the board.

Key Words: Raising issue, street infringement, gridlock, Territorial Vehicle Office, street security, traffic the board.

# **1. INTRODUCTION:**

The escalating number of vehicles in India has resulted in a considerable surge in traffic accidents, underscoring the urgency for effective interventions. Past governmental efforts to mitigate accidents through initiatives and penalties for traffic violations have yielded limited success. A promising solution to this complex issue involves leveraging advanced technologies, specifically the Gaussian Mixture Model (GMM) and mean shift algorithm, for vehicle detection and tracking in video footage. This innovative system analyzes critical parameters such as vehicle position, acceleration, and direction to identify potential accidents proactively. Upon detection, the system promptly notifies the traffic police, enabling swift and necessary action to prevent or mitigate potential accidents. This integration of cutting-edge technologies offers a more proactive and data-driven approach to address the escalating challenges associated with the rising number of vehicles on Indian roads. The applications of embedded systems mainly involve in our real life for several devices like microwave, calculators, TV remote control, home security and neighborhood traffic control systems, etc.

## **1.2 Embedded system Implementation:**

An implanted framework is one sort of a PC framework chiefly intended to play out a few undertakings like to access, cycle, and store and furthermore control the information in different hardware based frameworks. Inserted frameworks are a mix of equipment and programming where programming is normally known as firmware that is installed into the equipment. One of its most significant qualities of these frameworks is, it gives the o/p inside as far as possible. Inserted frameworks backing to make the work more awesome and advantageous. Along these lines, we every now and again utilize implanted frameworks in basic and complex gadgets as well. The uses of implanted frameworks predominantly include in our genuine for a few gadgets like microwave, number crunchers, television controller, home security and neighborhood traffic light frameworks, and so on.

## 2. Literature Review:

In this task, a creative execution of the Programmed Number Plate Acknowledgment (ANPR) innovation is used to recognize vehicles that negligence traffic signals. The framework successfully catches computerized photos and utilizes MATLAB programming to separate the tag data of the culpable vehicle. To speedily address the infringement, an Arduino board alongside a GSM module (SIM900) is utilized, empowering the framework to send a SMS notice to the guilty party in no less than a moment of the incident.[1]

This paper centers around the exhaustive following of traffic light infringement and the comparing fines credited to them. It underlines the use of IoT (Web of Things) and picture handling strategies as essential parts in tending to these encroachments. To handle difficulties like tag altering or the disguise of Fastrack labels, the paper proposes a combination of RFID (Radio Recurrence ID) and picture handling techniques. By utilizing GSM (Worldwide Framework for Versatile Interchanges) innovation, the framework successfully gives opportune expense notices, essentially lessening the potential for vehicle proprietors to sidestep penalties.[2]

catalyst for car accidents. While static traffic sensors are frequently employed to mitigate this problem, their implementation is not universal across all roadways. This article introduces an alternative solution in the form of an IoT Cloud system that utilizes Open GTS and Mongo DB for traffic monitoring and alarm delivery. The system's noteworthy responsiveness ensures that drivers receive timely warnings, empowering them to take proactive measures to avert potentially dangerous collisions.[3] According to this paper's authors, In urban environments, motorcycles, as Vulnerable Road Users (VRUs), are particularly susceptible to road accidents. To address this issue, the application of automatic video processing techniques for CCTV cameras holds promise in recognizing and effectively monitoring these road users. This study specifically centers around the algorithms employed for the identification and localization of motorcycles using a CCTV surveillance system. Furthermore, the research examines the indicators of current performance, publicly accessible data, and anticipated challenges. The study concludes with a list of recommendations for further research in this domain.[4]

# 3. Proposed System:

in this creative venture we present a smart criminal traffic offense location and traffic stream investigation framework intended to screen and measure occasions of red light hopping utilizing radio recurrence recognizable proof rfid innovation for vehicle ID our framework guarantees exact following of vehicles out and about should a vehicle pass the assigned stop signal the rfid peruser speedily distinguishes and peruses the tag related with the disregarding vehicle consequently a mechanized warning is produced and shipped off the client giving continuous cautions in regards to the petty criminal offense this proactive methodology upgrades street security as well as works with proficient implementation of traffic guidelines the joining of rfid innovation adds a layer of precision and dependability to the framework adding to a more successful and responsive traffic the board foundation in current frameworks signal infringement following depends on picture handling strategies where cameras furnished with infrared transmissions catch vehicle number plates ceaselessly anyway these cameras present difficulties e computerized pin can sink or source around 40 mama of current this requiring serious upkeep demonstrating helpless against harm during and unfavorable weather patterns the viability of picture handling is compromised when soil gathers on the number plates hindering precise following the dependence on steady reconnaissance likewise brings protection worries up conversely, our proposed rfid-based framework.

# 3.1 Methodologies:

# 3.1.1 Arduino:

Arduino microcontroller is an easy to use areas of strength for yet barricade PC that has gathered forward speed in the relaxation movement and master market. The Arduino is open source, and that suggests gear is reasonably assessed and headway writing computer programs is free. This guide is for students in ME 2011, or students wherever who are confronting the Arduino curiously. For state of the art Arduino clients, sneak the web; there are piles of resources. The Arduino programming language is a dealt with variation of C/C++. Expecting you know C, programming the Arduino will be unmistakable. If you don't know C, try not to push as two or three orders are supposed to do important jobs.



## Fig: Arduino Board

# 3.1.2Arduino Hardware:

The force of the Arduino isn't its capacity to crunch code, yet rather its capacity to cooperate with the rest of the world through its feedback yield (I/O) pins. The Arduino has 14 advanced I/O pins marked 0 to 13 that can be utilized to turn engines and lights on and off and peruse the condition of switches. computerized pin can sink or source around 40 Mama of current. This is above and beyond for connecting to most gadgets, however implies that point of interaction circuits are expected to control gadgets other than straightforward Drove's. As such, you can't run an engine straightforwardly utilizing the current accessible from an Arduino pin, yet rather should have the pin drive a connection point circuit that thusly drives the engine. A later part of this report tells the best way to interact to a little motor.



To decide the condition of switches and different sensors, the Arduino can peruse the voltage esteem applied to its pins as a twofold number. The connection point hardware makes an interpretation of the sensor signal into a 0 or +5 V sign applied to the computerized I/O pin. Through a program order, the Ardiomp investigates the condition of the pin. In the event that the pin is at 0 V, the program will peruse it as a 0 or LOW. In the event that it is at +5 V, the program will peruse it as a 1 or HIGH. In the event that in excess of +5 V is applied, you might victory your board, so watch out. The grouping of occasions to peruse a pin is displayed here

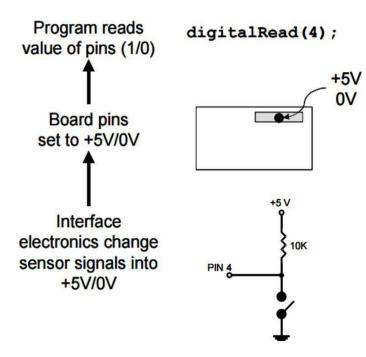


Fig: Hardware process

Collaborating with the world has different sides. In the first place, the fashioner should make electronic connection point circuits that permit engines and different gadgets to be constrained by a low (1-10 Mama) current sign that switches somewhere in the range of 0 and 5 V, and different circuits that convert sensor readings into an exchanged 0 or 5 V sign. Second, the creator should compose a program utilizing the arrangement of Arduino orders that set and read the I/O pins. Instances of both can be found in the Arduino assets part of the ME2011 site. To interface with the rest of the world, the program sets advanced pins to a high or low worth utilizing C code guidelines, which relates to +5 V or 0 V at the pin. The pin is associated with outside interface hardware and afterward to the gadget being turned here and there. The arrangement of occasions displayed here is

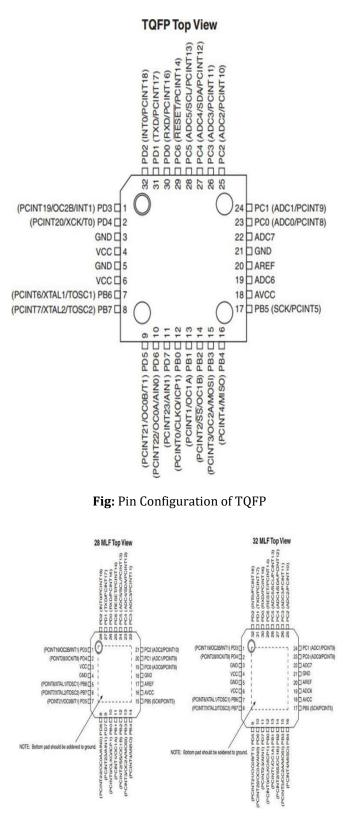


Fig: Pin Configuration for MLF

e-ISSN: 2395-0056 p-ISSN: 2395-0072

## 3.1.30verview:

the atmega48pa88pa168pa328p is a low-influence cmos 8-digit microcontroller considering the avr further made risc organizing by areas of strength for serious for clock executing solitary cvcle in а the atmega48pa88pa168pa328p accomplishes throughputs pushing toward 1 mips for every mhz permitting the design expected to streamline influence use as opposed to overseeing speedthe avr center gets a rich course set along with 32 exhaustively basic working registers the 32 registers are obviously associated with the number related thinking unit alu permitting two free registers to be gotten to in one single heading executed in one clock cycle the resulting game plan is more solid areas for code accomplishing throughputs up to different times speedier than standard cisc microcontrollers

# 3.1.4Block Diagram:

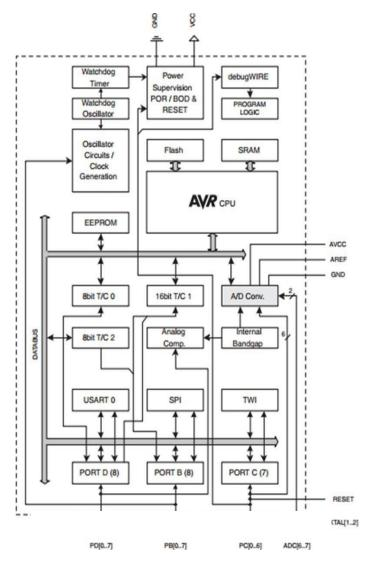



Fig: Block Diagram Representation

Device	Flash	EEPROM	RAM	Interrupt Vector Size
ATmega48PA	4K Bytes	256 Bytes	512 Bytes	1 instruction word/vector
ATmega88PA	8K Bytes	512 Bytes	1K Bytes	1 instruction word/vector
ATmega168PA	16K Bytes	512 Bytes	1K Bytes	2 instruction words/vector
ATmega328P	32K Bytes	1K Bytes	2K Bytes	2 instruction words/vector



X-register Low Byte X-register High Byte Y-register Low Byte Y-register High Byte Z-register Low Byte Z-register High Byte

#### Fig: Register File

# 32 Registers 0x0000 - 0x001F 64 I/O Registers 0x0020 - 0x005F 160 Ext I/O Reg. 0x0060 - 0x00FF Internal SRAM 0x0100 (512/1024/1024/2048 x 8) 0x04FF/0x04FF/0x0FF/0x08FF

#### Fig: AVR Memory Representation

## 4.Conclusions:

Final conclusion, the Advanced Traffic Violation Penalty System represent a pivotal stride towards enhancing the road safety in the face of burgeoning traffic challenges. By incorporating sophisticated technologies like RFID and advanced algorithms, the system not only detects violations with precision but also facilitates swift response mechanisms. This innovation marks a departure from traditional methods, offering a more efficient and reliable approach to traffic management. The integration of real-time monitoring and automated penalty enforcement underscores its power to instill a culture of compliance and accountability on the roads.



## **5. References:**

Chaithra B, Karthik K.V, Ramkishore D and [1] Sandeep R, "Monitoring Traffic Signal Violations using ANPR and GSM", International Conference on Current Trends in Computer, Electrical, Electronics and Communication (ICCTCEEC), 2017.

[2] Shreya Asoba, Shreya Supekar, Tushar Tonde and Juned.A.Suddiqui, "Advanced Traffic Violation Control and Penalty System using IoT and Image Processing Techniques", Institute of Electrical & Electronics Engineers (IEEE), doi: 10.1109/ICIMIA48430.2020.9074949, April2020.

Hari Prasad.S and Ravi Kumar, "IoT Cloud System [3] For Traffic Monitoring And Vehicular Accidents Prevention", AIP Conference Proceedings 2427, 020055 (2023), doi: 10.1063/5.0123787, Feb-2023.

[4] Jorge.E.Espinosa, Sergio.A.Velastin and John.W.Branch, "Detection of Motorcycles in Urban Traffic Using Video Analysis", Institute of Electrical & Electronics Engineers (IEEE), doi: 10.1109/TITS.2020.2997084, June-2020.

[5] Ritwik Mishra, Ponnurangam, Rajiv Ratn Shah, Aanshul Sadaria and Shashank Srikanth, "Analysing Traffic Violations through E-Challan System in Metropolitan Cities", IEEE Sixth International Conference on Multimedia Big Data (BigMM), doi: 10.1109/BigMM50055.2020.0008, Oct-2020.